Indiana Department of Revenue

Indiana Income Tax Return For Full-Year Indiana Residents with No Dependents

Forms and Instruction Booklet

2004 Changes



Another Indiana County Adopts County Tax

Jefferson County has adopted a county income tax. See county tax instructions on page 8 for more information.



Look up your refund online

Visit our web site at www.in.gov/dor/individual/maintenance.html to check the status of your refund.

Need Tax Forms or Information Bulletins?

Use Your Fax Machine

Indiana TaxFax: If you have access to a fax machine that has a telephone attached to it, call our fax-on-demand system at (317) 233-2329 from that telephone. The system allows you to receive state tax forms and information bulletins through the same fax machine on your call. It is available 24 hours a day, 7 days a week.

Use Your Personal Computer

Visit our web site on the Internet and download forms that you need. Our address is: www.in.gov/dor/

Or visit a district office or call the Forms Order Request Line at (317) 615-2581 and request the Package IN-X CD-ROM. (Note: Your operating system must be Windows 95 or a later version.)

Use Your Telephone

To obtain forms by phone, call (317) 615-2581. When calling the forms order request line be prepared to have the following information ready to leave on the voice mail system: name of form or form number needed, number of copies needed, contact person's name, daytime phone number, and a complete mailing address (including city, state and zip code). Hearing impaired taxpayers may call our Telephone Device for the Deaf (TDD) Number, (317) 232-4952 to receive assistance or request information about their tax refund.

Use Your Local Library, Post Office or District Office

Tax forms may be available in your neighborhood at your local library or post office. They are also available at any of our district offices, which are located in Bloomington, Clarksville, Columbus, Evansville, Fort Wayne, Kokomo, Lafayette, Merrillville, Muncie, South Bend and Terre Haute. These offices are open Monday - Friday between 8:00 a.m. and 4:30 p.m. Check local listings for the address.

Need Help With Your Return?

Use Local Assistance

Visit any of the district offices mentioned above or take advantage of the Volunteer Income Tax Assistance (VITA) program or the Tax Counseling for the Elderly (TCE) program. These programs provide free tax return preparation help to low income, elderly and taxpayers with special needs. Volunteers will help fill out federal and state forms for those who qualify. You can find the nearest VITA/TCE location by calling the Internal Revenue Service at 1-800-829-1040. If you need assistance with your income tax return be sure to bring your W-2s, 1099s, or WH-18s and, if going to a district office, a copy of your completed federal tax return.

Use the Automated Information Line

You may call the Automated Information Line from a touch-tone telephone to access 1) status of refunds; 2) prerecorded tax topics; and 3) tax liability balances. Call (317) 233-4018 and follow the instructions. This touch-tone phone service is available beginning at 8:00 a.m. on Mondays through 10:00 p.m. on Saturdays. If you have a rotary phone, call (317) 232-2240 from 7:15 a.m. to 11:15 a.m. and 12:30 p.m. to 4:15 p.m., Monday through Friday, and a Department representative will help you.

The prerecorded tax topics include information on Collection Procedures, Business Registration Requirements and How to Register a Business, Payment Plan Procedures, Estimated Tax/IT-2210 Penalty, Use Tax Information, County Tax, and 2004 Tax Highlights.

To receive information on the daily balance due of a tax liability you will need a copy of your tax notice because you will need to enter the tax identification number or social security number shown on the notice.

Call Us

To receive help with basic tax questions, call us at (317)232-2240 Monday - Friday between the hours of 7:15 a.m. to 11:15 a.m. and 12:30 p.m. to 4:15 p.m.

Internet

If you need help deciding which form to file, or to get information bulletins or policy directives on specific topics, visit our web site at

www.in.gov/dor/

Ready To File Your Return?

Electronic Processing

More than 1.7 million Indiana taxpayers had their 2003 Indiana individual income tax returns electronically processed. This includes both electronically filed returns as well as returns filed displaying 2-D barcodes.

Use the Electronic Filing Program Over 1,082,000 taxpayers used the Elec-

tronic Filing Program to file their 2003 state and federal individual income tax returns. This program provides Indiana taxpayers the opportunity to file their federal and state tax returns electronically and receive their Indiana refunds in about half the time it takes to process paper, and even less if you use **direct deposit**, which deposits your refund directly into your bank account. Even if there is an amount due on either return, Indiana taxpayers can still file electronically and feel comfortable knowing that the returns were received by the IRS and the Indiana Department of Revenue. Contact your tax preparer to see if they provide this service.

l-File

This free program allows you to prepare and file your state tax return over the Internet. For more information visit the Electronic Services site at

www.in.gov/dor/electronic

Please mail your completed return to:

Indiana Department of Revenue P.O. Box 40 Indianapolis, IN 46206-0040



Where's Your Refund?

The Automated Information Line allows you to check on the status of your refund. *Important:* You will need a copy of your completed tax return because you will need to know the first social security number shown on your return and the exact amount of your refund in whole dollars.

When you call (317) 233-4018 you will receive the latest information available on the status of your refund. This touch-tone phone service is available beginning at 8 a.m. Monday through 10 p.m. Saturday. *Please wait approximately 12 weeks from the date you filed your return before calling to check on the status of your refund.* If you have a rotary phone, you may call (317) 232-2240 from 7:15 a.m. to 11:15 a.m. and 12:30 p.m. to 4:15 p.m., Monday through Friday, and a Department representative will help you.

You may also check the status of your refund onlie at www.in.gov/dor/individual/maintenance.html

A refund directly deposited to your bank account may be listed on your bank statement as a credit, deposit, etc. If you have received information from the Department that your refund has been issued, and you are not sure if it has been deposited in your bank account, call the ACH Section of your bank or financial institution for clarification.

Note: A refund directly deposited to your Hoosier Works MasterCard Account will appear on your account monthly statement.

Moving?

If you move to a new address after you file your tax return and do not have a forwarding address on file with the post office, the Department needs to know where to send your refund check and a tax booklet for next year. You can tell us your new address by calling the Department at (317) 232-2240, visiting a district office near you, writing to us at: Indiana Department of Revenue, IGCN Room N105, 100 N. Senate Ave., Indpls, IN 46204, or change it over the Internet at

www.in.gov/dor/individual/maintenance.html

Public Hearing Mark June 7, 2005 on your calendar now!

In accordance with the Indiana Taxpayer Bill of Rights, the Department will conduct an annual public hearing on Tuesday, June 7, 2005. Please come and share your ideas on how the Department of Revenue can better administer Indiana tax laws. The hearing will be held at 9:00 a.m. in Conference Room 1 of the Conference Center, Indiana Government Center South, 402 West Washington Street, Indianapolis, Indiana. If you can't attend, please submit your concerns in writing to: Indiana Department of Revenue, Commissioner's Office, 100 North Senate Avenue, Indianapolis, Indiana 46204.

County Tax Worksheet for IT-40EZ filers

See instructions on page 8

Important: If the county(s) where you and/or your spouse lived and worked on January 1, 2004, is listed on the chart on page 4 with a **rate** by its name, complete this worksheet. If the county where you both lived and worked has **NA** by its name, don't complete this worksheet. You won't owe a county tax. See the instructions on page 8 for more information.

<u>s</u>	Section 1: Complete if, on January 1, 2004, you and/or y had adopted a county income tax (it has a rat					
	Your county of residence as of January 1, 2004. Enter 2-digit* county code number.		use's county of read. 4. Enter 2-digit* cou			
	*See the County Tax Chart on page 4 to	find	your 2-digit county co	ode nun	nber.	
1.	Note: If both you and your spouse lived in the same county on January 1, figure your tax by entering the line 5 amount from Form IT-40EZ on line 1A only (you won't have to	4.0	Column A - Yours	,	C	olumn B - Spouse's
2.	complete Column B) Enter the resident rate from the county tax chart on page 4	1A			ПВ	
۷.	for the county code number shown above	2A	•		2B	•
3.	Multiply the income on line 1A/B by the rate on line 2A/B	. 3A			3B	
4.	(if less than zero, enter zero)				4	
4.	Add liftes SA and SB. Effet fiele and off Form 11-40EZ, lifte 7				4	
S	Section 2: Complete if, on January 1, 2004, you and/or y adopted a county income tax, but you and/ or adopted a county income tax. Note: If you dinot owe a county tax.	you	r spouse <i>worked</i> i	in an Ir	ndiana	a county that had
J	Your county of principal employment as of lanuary 1, 2004. Enter 2-digit* county code number.	Jan	use's county of pruary 1, 2004. Entender.			
	*See the County Tax Chart on page 4 to	find y	our 2-digit county co	de num	ber.	
1.	, , , ,		Column A - Yours		С	Column B - Spouse's
	your principal employment for the year. This income will be included on Form IT-40EZ, line 1. See instructions on page 8	1A			1B	
2.	Exemption	2A	1, 0 0 ()	2B	1,000
۷.	LAGIIIPIIOII		-,			-,
3.	Line 1 minus line 2	3A			3B	
4.	Enter the nonresident rate from the county tax rate chart on page 4 for the county number shown under the Section 2					
	heading above	4A	•		4B	•
5.	Multiply the income on line 3A/B by the nonresident rate on Line 4A/B (if less than zero, enter zero)	5A			5B	
6.	Enter total of 5A plus 5B. Add to any Section 1, line 4 amount and carry to Form IT-40EZ, line 7				6	



IT-40EZ State Form 48438 Indiana Income Tax Return for Full-Year Indiana Resident Filers With No Dependents

Due April 15, 2005

Note: Read the instructions before completing this form. Enter you worked you lived you worked you	R3	//8-04
If filling a joint return, spouse's first name		
If Illing a joint return, spouse's first name Hill Last name School District Number (see pg. 10) Shool District Number (see instructions bookel) Shool District Number (see pg. 10) Shool District	Your first nam	ne Initial Last name
Present address (number and street or rural route) Present address (number and street or rural route) State Zip Code + 4 Foreign Country (respeciable)	D	
State Zip Code + 4 Foreign Country (Repplicable)	If filing a joint	return, spouse's first name Initial Last name
State Zip Code + 4 Foreign Country (Repplicable)	Present addre	School District School District
Indiana county mode numbers (found on page 4 in the instruction booklet) for the county where you lived and worked on January 1, 2004. Taxpayer	J	` '
Enter the 2-digit county code numbers (found on page 4 in the instruction booklet) for the county where you lived and worked on January 1, 2004. Please round all entries to nearest dollar (see instructions)	City	
Federal Acid Taxpayer County where You lived and worked on January 1, 2004. Spouse County where You worked You work to mere the fall of the fall	K In all 5 ::	
Apale County where County wher	Indiana county	for the county where you lived and worked on January 1, 2004. Please round all entries to
Note: Read the instructions before completing this form. 1 Enter your federal adjusted gross income from federal Form 1040EZ, line 4 2 Deductions: Enter the amount from line 3 of the Indiana Deduction Worksheet on the back of this form. 3 Subtract line 2 from line 1 and enter total. If less than zero, leave blank 4 Enter \$1,000 if filling a single return OR \$2,000 if filling a joint return 5 Indiana taxable income: subtract line 4 from line 3 and enter total. If less than zero, leave blank 6 State adjusted gross income tax: multiply line 5 by 3.4% (.034) and enter total 6 State adjusted gross income tax: multiply line 5 by 3.4% (.034) and enter total 7 County income tax: enter any amount(s) figured on the County Tax Worksheet, Section 1 line 4 plus, if applicable, Section 2 line 6 8 Use tax due on out-of-state purchases (see instructions on page 6)	information	Structions on page 5)
Note: Read the instructions before completing this form. 1 Enter your federal adjusted gross income from federal Form 1040EZ, line 4 2 Deductions: Enter the amount from line 3 of the Indiana Deduction Worksheet on the back of this form. 3 Subtract line 2 from line 1 and enter total. If less than zero, leave blank		you lived you worked you lived you worked
1 Enter your federal adjusted gross income from federal Form 1040EZ, line 4 2 Deductions: Enter the amount from line 3 of the Indiana Deduction Worksheet on the back of this form 3 Subtract line 2 from line 1 and enter total. If less than zero, leave blank 4 Enter \$1,000 if filing a single return QR \$2,000 if filing a joint return 5 Indiana taxable income: subtract line 4 from line 3 and enter total. If less than zero, leave blank 6 State adjusted gross income tax: multiply line 5 by 3.4% (.034) and enter total. 7 County income tax: enter any amount(s) figured on the County Tax Worksheet, Section 1 line 4 plus, if applicable, Section 2 line 6 8 Use tax due on out-of-state purchases (see instructions on page 6) 9 Total tax: Add lines 6, 7 and 8 and enter total 10 From W-2's: all Indiana State Tax withheld 11 From W-2's: all Indiana County Tax withheld 12 Indiana earned income credit (see instructions on page 6) 13 Total Credits: Add lines 10, 11 and 12 and enter total here 14 If line 13 is larger than line 9, subtract line 9 from line 13. This is an overpayment. (If line 9 is larger than line 13, skip to line 18.) 15 Amount from line 14 to be donated to the Indiana Nongame Wildlife Fund 16 Subtract line 15 from line 14. This is your refund 17 a Routing Number 18 If line 9 is larger than line 13, subtract line 9. This is the amount of under total credit can down one to make your payment, including credit cand over each of or details on how to make your payment, including credit cand	Federal	Note: Read the instructions before completing this form.
Worksheet on the back of this form 3 Subtract line 2 from line 1 and enter total. If less than zero, leave blank	AGI	1 Enter your federal adjusted gross income from federal Form 1040EZ, line 4
3 Subtract line 2 from line 1 and enter total. If less than zero, leave blank	Indiana deductions	
A Enter \$1,000 if filling a single return or \$2,000 if filling a joint return. 5 Indiana taxable income: subtract line 4 from line 3 and enter total. If less than zero, leave blank		3 Subtract line 2 from line 1 and enter total. If less than zero, leave blank
5 Indiana taxable income: subtract line 4 from line 3 and enter total. If less than zero, leave blank. 6 State adjusted gross income tax: multiply line 5 by 3.4% (.034) and enter total	Indiana	4 Enter \$1,000 if filing a single return OR \$2,000 if filing a joint return
axes due 6 State adjusted gross income tax: multiply line 5 by 3.4% (.034) and enter total 7 County income tax: enter any amount(s) figured on the County Tax Worksheet, Section 1 line 4 plus, if applicable, Section 2 line 6 8 Use tax due on out-of-state purchases (see instructions on page 6) 9 Total tax: Add lines 6, 7 and 8 and enter total 10 From W-2's: all Indiana State Tax withheld 11 From W-2's: all Indiana County Tax withheld 12 Indiana earned income credit (see instructions on page 6) 13 Total Credits: Add lines 10, 11 and 12 and enter total here 14 If line 13 is larger than line 9, subtract line 9 from line 13. This is an overpayment. (If line 9 is larger than line 13, skip to line 18.) 15 Amount from line 14 to be donated to the Indiana Nongame Wildlife Fund 16 Subtract line 15 from line 14. This is your refund 17a Routing Number 17	exemptions	
Worksheet, Section 1 line 4 plus, if applicable, Section 2 line 6		6 State adjusted gross income tax: multiply line 5 by 3.4% (.034) and
8 Use tax due on out-of-state purchases (see instructions on page 6) 9 Total tax: Add lines 6, 7 and 8 and enter total 10 From W-2's: all Indiana State Tax withheld 11 From W-2's: all Indiana County Tax withheld 12 Indiana earned income credit (see instructions on page 6) 13 Total Credits: Add lines 10, 11 and 12 and enter total here 14 If line 13 is larger than line 9, subtract line 9 from line 13. This is an overpayment. (If line 9 is larger than line 13, skip to line 18.) 15 Amount from line 14 to be donated to the Indiana Nongame Wildlife Fund 16 Subtract line 15 from line 14. This is your refund 17a Routing Number 17b Direct 1	Indiana taxes due	7 County income tax: enter any amount(s) figured on the County Tax Worksheet, Section 1 line 4 plus, if applicable, Section 2 line 6
ndiana credits 10 From W-2's: all Indiana State Tax withheld	anos duc	8 Use tax due on out-of-state purchases (see instructions on page 6)
11 From W-2's: all Indiana County Tax withheld		9 Total tax: Add lines 6, 7 and 8 and enter total
12 Indiana earned income credit (see instructions on page 6)	Indiana	10 From W-2's: all Indiana State Tax withheld
13 Total Credits: Add lines 10, 11 and 12 and enter total here	credits	11 From W-2's: all Indiana County Tax withheld
14 If line 13 is larger than line 9, subtract line 9 from line 13. This is an overpayment. (If line 9 is larger than line 13, skip to line 18.) 15 Amount from line 14 to be donated to the Indiana Nongame Wildlife Fund 16 Subtract line 15 from line 14. This is your refund		12 Indiana earned income credit (see instructions on page 6)
overpayment. (If line 9 is larger than line 13, skip to line 18.)	Indiana	13 Total Credits: Add lines 10, 11 and 12 and enter total here
16 Subtract line 15 from line 14. This is your refund	Refund	14 If line 13 is larger than line 9, subtract line 9 from line 13. This is an overpayment. (If line 9 is larger than line 13, skip to line 18.)
17a Routing Number Direct Deposit D		15 Amount from line 14 to be donated to the Indiana Nongame Wildlife Fund
17a Routing Number Direct Deposit b Account Number C Type of Account Checking Savings Hoosier Works MC 18 If line 9 is larger than line 13, subtract line 13 from line 9. This is the amount you owe. See page 7 for details on how to make your payment, including credit card	Direct	16 Subtract line 15 from line 14. This is your refundYOUR REFUND 16
Direct Deposit b Account Number Savings Hoosier Works MC 18 If line 9 is larger than line 13, subtract line 13 from line 9. This is the amount you owe. See page 7 for details on how to make your payment, including credit card	deposit (See page 6)	47a Bouting Number
Deposit C Type of Account Checking Savings Hoosier Works MC Savings Hoosier Works MC Type of Account Savings This is the amount you owe. See page 7 for details on how to make your payment, including credit card	,	Direct Direct
C Type of Account Checking Savings Hoosier Works MC 18 If line 9 is larger than line 13, subtract line 13 from line 9. This is the amount you owe. See page 7 for details on how to make your payment, including credit card options. No payment is due if you owe less than \$1.00	k or	Deposit DACCOURT Number your refund, you
18 If line 9 is larger than line 13, subtract line 13 from line 9. This is the amount you owe. See page 7 for details on how to make your payment, including credit card options. No payment is due if you owe less than \$1.00 AMOUNT YOU OWE	chec der h	I C I ADE DI ACCOUNT CHECKING SAVINGS LI DOSIEL MALKS MIC I C
	Paperciip money or	owe. See page 7 for details on how to make your payment, including credit card

ВВ

DD

▼ Attach W-2 Forms between Lines 1 and 18 ▼

Indiana		Renter's Deduction			
Deduction Worksheet	U	Number of months rented during 2004			
Workshoot	V	Amount of rent paid \$			
Instructions begin on	W	Address where rented (if different from front page	ge)		
page 8					
		Enter Landlord's Name and Address		Please round all entrie	
	X			nearest dollar (see structions on page 5)	ın-
		Attach additional location and landlord information if	renting at more	e than one location.	ents
	1	Enter the lesser of the amount of rent paid for	2004 OR \$2,	,500 1	
Total Indiana	2	Enter the amount from line 7 of the unemploy	ment compe	nsation worksheet 2	
Deductions	3	Total deductions: Add lines 1 and 2. Carry thi	s total to pag	e 1, line 2 3	
Indiana	Υ	Indiana Earned Income Credit			
EIC Worksheet		Enter the earned income credit from your feder Form 1040EZ, line 8a (must be \$9.00 or more			0
		Multiply line A by .06. Enter here and carry to p	page 1, line 12	2 B	
If any individ	lual li	sted at the top of the IT-40EZ died during 2004	enter date of	f death below.	
Taxpayer's o	late o	of death d d 2004 Spouse's da	te of death	n m d d 2004	
complete an for all taxes Department social securi	ty of d cor due of Re ty nu	rect. I understand that if this is a joint return, a under this return. Also, my request for direction (Department) to furnish my financial inst	ny refund will at deposit of itution with m . I give permi	nd to the best of my knowledge and belief, it is be made payable to us jointly and each of us is limy refund includes my authorization to the Index routing number, account number, account type, ission to the Department to contact the Social Secreturn are correct.	able iana and
GG I authorize	the	Department to discuss my return with my tax			
			нн Ү	Your Daytime Telephone Number	
Your Signat	ure	Date	_ 	Spouse's Daytime Telephone Number	
L			Ĺ	, , , , , , , , , , , , , , , , , , ,	
Spouse's Si	gnat	ure Date	∟ J J E-mail a	address to reach you	
				<u> </u>	
		r's Information:			
- ·	ame	and Address		Preparer's:	
Name				KK Federal I.D. Number, PTIN OR Social Security Number	
MM Address					
NN					
1414				L L Preparer's Daytime Telephone Number	
City				Preparer's Daytime Telephone Number	
		Zip Code + 4			

Keep a copy of your completed return and attachments for your records.

Please mail to: Indiana Department of Revenue, P.O. Box 40, Indianapolis, IN 46206-0040.

2004 Indiana County Income Tax Rates and County Codes

*These rates have changed from last year's chart.

County	County	Resident	Nonresident
Code #	<u>Name</u>	Rate	Rate
01	Adams	.01124*	.00674*
02	Allen	.01	.0055
03	Bartholomew	.01	.0025
04	Benton	.0127*	.0052*
05	Blackford	.01305*	.00555*
06	Boone	.01	.0025
07	Brown	.0125	.005
08	Carroll	.011	.0035
09	Cass	.015*	.0075*
10	Clark	.01375*	.00625*
11	Clay	.0125*	.0025
12	Clinton	.01375*	.00625*
13	Crawford	.01	.005
14	Daviess	.01375*	.00375*
15	Dearborn	.006	.0015
16	Decatur	.0129*	.0054*
17	DeKalb	.01375*	.00625*
18	Delaware	.00925*	.00475*
19	Dubois	.01	.0055
20	Elkhart	.015*	.005
21	Fayette	.0137*	.0062*
22	Floyd	.0115*	.0065*
23	Fountain	.0105*	.003*
24	Franklin	.0125	.005
25	Fulton	.0143*	.0068*
26	Gibson	.005	.005
27	Grant	.0125*	.005*
28	Greene	.01	.0025
29	Hamilton	.01	.0025
30	Hancock	.0115	.004
31	Harrison	.01	.005
32	Hendricks	.01325*	.00575*
33	Henry	.01	.0025
34	Howard	.009	.00375
35	Huntington	.0125	.005
36	Jackson	.0135	.005
37	Jasper	.01	.0025
38	Jay	.0125	.005
39	Jefferson	.00175*	.00175*
40	Jennings	.0125	.005
41	Johnson	.01	.0025
42	Knox	.0085*	.005875*
43	Kosciusko	.01	.00475
44	LaGrange	.01325*	.00575*
45	Lake	NA	NA
46	LaPorte	.0095	.007
47	Lawrence	.01	.0025
48	Madison	.01125*	.00375*
49	Marion	.007	.00175
50	Marshall	.0125*	.0025
51	Martin	.01	.004

		1	
County	County	Resident	Nonresident
Code #	<u>Name</u>	Rate	Rate
52	Miami	.0104*	.0059*
53	Monroe	.01	.0025
54	Montgomery	.01	.0025
55	Morgan	.0117*	.0042*
56	Newton	.01	.0025
57	Noble	.01375*	.00625*
58	Ohio	.01	.0025
59	Orange	.0125	.005
60	Owen	.0125	.005
61	Parke	.01375*	.00625*
62	Perry	.01	.00625
63	Pike	.004	.004
64	Porter	.0025*	.0025*
65	Posey	NA	NA
66	Pulaski	.0173*	.0068*
67	Putnam	.0125	.005
68	Randolph	.015	.0075
69	Ripley	.01315*	.00565*
70	Rush	.0125	.005
71	St. Joseph	.008	.0035
72	Scott	.0116*	.0041*
73	Shelby	.0125	.005
74	Spencer	.008	.00575
75	Starke	.01	.0075
76	Steuben	.0127*	.0052*
77	Sullivan	NA	NA
78	Switzerland	.01	.0025
79	Tippecanoe	.01	.0055
80	Tipton	.0129*	.0054*
81	Union	.015	.005
82	Vanderburgh	.01	.0025
83	Vermillion	.001	.001
84	Vigo	.0125*	.0075*
85	Wabash	.015*	.0075*
86	Warren	.0125	.005
87	Warrick	.005	.005
88	Washington	.015*	.0075*
89	Wayne	.015	.005
90	Wells	.0145*	.007*
91	White	.0125	.005
92	Whitley	.012	.0045
	ther States	New Indina Cou	inty to
except	the following:	adopt a tax:	
94	inois	39 Jefferson	n
95 K	Centucky		
	1ichigan		
	Ohio		
	rennsylvania		
	Visconsin		
V			

Before You Begin

Important: Complete your federal tax return first.

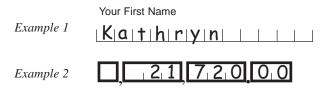
Please use ink.

Name, Address and Social Security Number

Please print your name and current address neatly in ink.

Filling in the Boxes

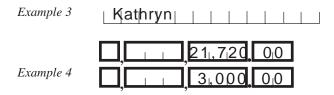
If you are handwriting letters and numbers in the boxes, please print your letters and numbers neatly. Make sure there is only one letter or number in each box.



If a line does not apply to you, leave it blank. **Do not** use dashes or other symbols to indicate that you have no entry for that line.

Using a Typewriter

If you wish to use a typewriter to complete this form, you must make entries in the appropriate areas on the form but may type over the individual boxes in that area. Please note the total number of boxes in each field as our processing system will recognize that many characters for each field.



Attaching W-2s

Staple your W-2s, 1099s or WH-18s to the form in the space to the left of lines 1 through 18 on the front of form IT-40EZ. To help us process your form please make sure these attachments don't cover the county box information above line 1 or the boxes at the bottom of the form under line 18.

Please round off your amounts to the nearest dollar.

To do this, drop amounts of less than 50¢.

• Example: \$432.49 rounds down to \$432.00.

Increase amounts of 50¢ or more to the next higher dollar.

• Example: \$432.50 rounds up to \$433.00.

Foreign Addresses

The US Post Office requires the full foreign country name to appear in all addresses. Standard two-character abbreviations for provinces and territories should be entered in the "State" area on the tax return.

Refund Check Address

Your refund check will be issued in the name(s), address and social security number(s) shown on the front of your tax return. Correct and legible information is important. Any wrong information will cause problems and delay your refund.

School District Number

Enter the 4-digit school district number for where the primary taxpayer lived on January 1, 2004. Primary taxpayer is the first name listed at the top of the tax return.

It is important that you enter the correct school district number. This information is used for statistical tracking purposes in order to determine possible school funding needs and changes.

The list of school district numbers can be found on pages 10 and 11. Note: If the primary taxpayer did not live in Indiana on January 1, 2004, enter the code number "9999". If the school district is not entered, the processing of your return will be delayed.

County Information

Enter the 2-digit code numbers for the county(s) where you and your spouse, if married, lived and worked on January 1, 2004. You can find these code numbers on the chart on page 4.

See the instructions on page 8 for more information, including the definitions of the county where you live and work.

Line-By-Line Instructions

Important: Complete Your Federal 1040EZ First.

Line 1

Enter your federal **"adjusted gross income"** from federal Form 1040EZ, line 4.

Line 2

Enter the amount from line 3 of the Indiana Deduction Worksheet from the back of Form IT-40EZ.

Line 3

Subtract any line 2 deduction(s) from the amount on line 1. If the answer is less than zero, leave the line blank.

Line 4

Exemptions: Enter \$1,000 if filing a single return and \$2,000 if filing a joint return. *Note*: You are always eligible to claim a full \$1,000 personal exemption on your Indiana IT-40EZ (even if your parents or someone else can also claim you on their return).

Line 7

Complete the County Tax Worksheet on page 3. Add the amounts on the worksheet from Section 1, line 4 and Section 2, line 6 and enter the total here.

Line 8 - Use Tax Due on Out-of-State Purchases

If, while a resident of Indiana, you made purchases outside Indiana by mail order, through radio or television advertising, over the Internet or directly from an out-of-state company, those purchases may be subject to Indiana sales and use tax if sales tax was not paid at the time of purchase. This tax, called "use" tax, is figured at 6% (.06).

When you make purchases from a company in Indiana, that company is responsible for collecting the Indiana sales tax from you. When you make purchases from an out-of-state company, YOU are responsible for making sure the use tax is paid. Either the out-of-state company collects the tax from you or you must pay the tax directly to the State of Indiana.

To figure your tax you should complete the worksheet below. If you did pay sales tax to the state where the item was originally purchased you are allowed a credit against your Indiana use tax for an amount up to 6% (.06).

Lines 10 and 11 - Indiana State and County Tax Withholding Amounts

Enter the amount(s) of Indiana state and/or county tax withheld, which is usually shown in boxes 17 and 19 of your W-2s. You must attach your W-2s to verify your claimed withholding.

Line 12 - Indiana's Earned Income Credit

Most Hoosiers who claim the earned income credit on their federal Form 1040EZ are now eligible to claim Indiana's earned income credit.

If you:

- were a full-year Indiana resident during 2004,
- had income from Indiana sources, and
- claimed at least a \$9.00* earned income credit on your federal Form 1040EZ, then

you are eligible to claim Indiana's earned income credit.

Complete the worksheet on the back of Form IT-40EZ to figure your credit.

*This amount must be \$9.00 or more (a smaller federal earned income credit will result in an Indiana credit of less than \$1.00).

Important: If you received Indiana advance earned income credit payments from your employer, then you <u>cannot</u> file Form IT-40EZ; you must file Form IT-40 and report this amount on line 19 of that form.



Line 15 - Contribution To Indiana Nongame Wildlife

The Indiana Wildlife Diversity Program offers you the opportunity to play an active role in conserving Indiana's nongame wildlife. The money you donate goes directly to the protection and management of more than 550 wildlife species in Indiana - from robins and turtles to state-endangered bald eagles and river otters. Enter the amount of your refund you wish to donate to the Nongame Wildlife Fund in the box on line 15. Donations must be a minimum of \$1.00.

Learn more about Indiana's Wildlife Diversity Program and how donations have helped Indiana's wildlife on the Internet at www.wildlife.in.gov/.

If you are not receiving a refund, but want to support the Wildlife Diversity Program, do not change your tax return. You can send a donation directly to the Wildlife Diversity Program by completing the form on the back of this booklet.


Direct Deposit Line 17 - Direct Deposit

If you want your refund directed into your bank account, complete lines 17a, b and c.

a) The routing number is 9 (nine) digits, with the first two digits of the number beginning with 01 through 12 or 21 through 32. Do not use a deposit slip to verify the number because it may have internal codes as part of the actual routing number. The sample check on the next page has the routing number identified.

Sales/Use Tax Worksheet List all purchases made during 2004 from out-of-s	tate companies.		
Description of personal property purchased from out-of state	Date of Purchase(s) Column A		Purchase Price of Property(s) Column B
Magazine subscriptions:			
Mail order purchases:			
Internet purchases:			
Other purchases:			
Total purchase price of property subject to the sales/use tax: enter total of Column	n B	1	
2. Sales/use tax: Multiply line 1 by .06 (6%)		2	
3. Sales tax previously paid on the above items (up to 6% per item)		3	
4. Total amount due: Subtract line 3 from line 2. Carry to Form IT-40EZ, line 8. If the is negative, enter zero and put no entry on line 8 of the IT-40EZ	he amount	4	

- b) The account number can be up to 17 digits. Omit any hyphens, accents and special symbols. Enter the number from left to right and leave any unused boxes blank. The account number is identified on the sample check below.
- c) Check the appropriate box for the type of account you are making your deposit to: either a checking account or savings account.



Note: The routing and account numbers may appear in different places on your checks.

If you currently have a **Hoosier Works MasterCard** and wish to have your refund directly deposited in your account, enter your 12-digit account number on line 17b, where it says "Account Number" (do not write anything on line 17a "Routing Number").



You can find your 12-digit account number in the upper right-hand corner of your account monthly statement.



Note: DO NOT use your MasterCard 16 digit number.

Make sure to check the "Hoosier Works MC" box on line 17c.

Type of Account: \square Checking \square Savings \blacksquare Hoosier Works MC

Line 18 - Amount You Owe - Payment Options

There are several ways you can pay the amount you owe.

If sending a check, money order or cashiers check, make it payable to: Indiana Department of Revenue. Paperclip the payment to the bottom of the front of the return. If you don't have a paperclip, just include it loose in the envelope. **Do not** staple it to the return. **Do not** send cash.

Note: All payments made to the Indiana Department of Revenue must be made with U.S. Funds.

You may pay the Amount You Owe on line 18 with a major credit card over the Internet or by phone. Log on to the web site at www.in.gov/dor/epay, or call 1-866-729-4682 toll free, and use your American Express, Discover, MasterCard, or Visa. A convenience fee will be charged by the credit card processor based on the amount you are paying. You will be told what the fee is and you will have the option to either cancel or continue the credit card transaction.

You may also pay by the **eCheck** payment method, which uses a paperless check. This service may be used to pay the tax due with your Indiana individual income tax return, as well as any billings issued by the Indiana Department of Revenue for any tax type. Go to our web site at **www.in.gov/dor/epay**, and follow the step-by-step instructions to make your payment. You will receive a confirmation number and should keep this with your tax filing records. The fee for using this service is \$1.00.

Note: No payment is due if you owe less than \$1.00.

Note: You may owe penalty and interest if you file past the April 15, 2005 due date. Also, if you owe more than \$400, a penalty for the underpayment of estimated tax may be due. We will bill you if any of these penalties or interest are due. You also have the option to file the Form IT-40 and pay any penalties and interest due with that filing. See the "Need Tax Forms ...?" section on page 1 for options on how to get this form.

Unemployment Compensation Worksheet Note: If you were married but filing separately, and you lived with your spouse at any time during 2004, enter -0- on line 3 of the worksheet. However, if you were married but filing separately, and lived apart from your spouse the entire year, enter \$12,000 on line 3. You'll need your federal Form 1040EZ to complete lines 1 and 2 below. 1. Enter the unemployment compensation from your federal Form 1040EZ, line 3 1 2. Enter the "adjusted gross income" from your federal Form 1040EZ, line 4 2 3. Enter \$12,000 if single, or \$18,000 if married filing a joint return 3 4. Subtract line 3 from line 2. If zero or less, enter -0-4 5 5. Enter one-half (1/2) of the amount on line 4 6. Taxable unemployment compensation for Indiana purposes: enter the amount from either line 1 or line 5, whichever is smaller 6 7. Subtract line 6 from line 1. Carry this amount to the back of Form IT-40EZ. Enter it on line 2 of the Indiana Deduction Worksheet 7

Indiana Deduction Worksheet Instructions Located on Back of Form IT-40EZ

Line 1 - Renter's Deduction

You may be able to take the renter's deduction if: a) you paid rent on your principal place of residence, **and** b) the place you rented was subject to Indiana property tax.

Your "principal place of residence" is the place where you have your true, fixed, permanent home and where you intend to return after being absent.

- If you rented a mobile home or paid rent on a lot for your mobile home, you may claim the renter's deduction if the above requirements are met.
- Rent paid for summer or vacation homes is *not* deductible.

You cannot claim the renter's deduction if the rental property was exempt from Indiana property tax. Examples of this type of property are:

- a) government owned housing,
- b) property owned by a nonprofit organization;
- c) student housing;
- d) property owned by a cooperative association; or
- e) property located outside of Indiana.

The renter's deduction is the actual amount of rent paid or \$2,500, whichever is *less*. You must complete all the information on the worksheet. If you moved during the year or had more than one landlord, you must list the same information for each place that you rented. Attach additional sheets if necessary.

Important: You must maintain copies of your rental receipts, landlord identifying information, and lease agreements as the Department can require you to provide this information.

Line 2 - Nontaxable Portion of Unemployment Compensation

If you received unemployment compensation during 2004, Indiana may tax a different amount than what you reported on your federal Form 1040EZ, line 3. Complete the worksheet on page 7 to determine the amount of your deduction.

County Tax Worksheet Instructions

If, on January 1, 2004, you and/or your spouse lived or worked in an Indiana county that had a county tax, then you must complete this worksheet. The counties having a tax are listed on page 4 with their tax rates. *Note: If the county on the chart has the initials "NA" in the rate columns, that means it doesn't have a county tax.* Its name is listed there so you can find the 2-digit code number for your county for the top of the IT-40EZ. Also, code number "00" is to be used by Indiana residents who worked out-of-state unless they live in the states listed on the bottom of the chart on page 4.

County of Residence

Your county of residence is the county where you maintained your home on January 1, 2004. If you had more than one home in Indiana on this date, then your county of residence as of January 1, 2004 was:

- a) where you were registered to vote. If this did not apply, then your county of residence was:
- b) where your personal automobile was registered. If this did not apply, then your county of residence was:
- c) where you spent the majority of your time in Indiana during 2004.

If you moved to another Indiana county after January 1, 2004, your county of residence for tax purposes will not change until next year.

- If, on January 1, 2004, you lived in a county that has a tax, then you will owe county tax on all of your Indiana adjusted gross income
- If, on January 1, 2004, you lived in a county that has no tax, then county tax will be figured on your income from your principal employment if the county where you worked on January 1, 2004 has a tax.

Special Note to Married Taxpayers Filing a Joint Return

- If you lived in different counties on January 1, 2004, both of you need to figure your county tax separately on Section 1.
- If both of you lived in a county on January 1, 2004 that had no tax but worked in a county that did have a tax, you must figure your tax separately on Section 2.

Section 1 Instructions

Line 1

- If you are filing a single return, enter on line 1A the amount from Form IT-40EZ, line 5.
- If you are filing a joint return and you *both* lived in the same county that has a tax on January 1, 2004, enter on line 1A the amount from Form IT-40EZ, line 5. Leave Column B blank.
- If you are filing a joint return and you lived in different counties on January 1, 2004, then enter your share of the income on line 5 of the IT-40EZ. See how to do this in Example 1 below.

Example 1: On January 1, 2004, Jim and Rita lived in different counties. Their share of the income on line 5 of their IT-40EZ is figured in the following way:

			IT-40EZ
Breakdown	Jim's	Rita's	Line 5 Total
wages	\$23,000	\$21,000	\$44,000
interest	+ 40	+ 40	+ 80
renter's deduction	- 750	- 750	- 1,500
exemption	<u>- 1,000</u>	<u>- 1,000</u>	- 2,000
totals	\$21,290	\$19,290	\$40,580*

Jim will enter \$21,290 on line 1A and Rita will enter \$19,290 on line 1B. (* This is their IT-40EZ line 5 amount.)

County Where You Worked

Your county of principal employment is the county where your main place of business was located or where your main work activity was performed on January 1, 2004. If you began working in another county after January 1, 2004, the county where you worked for tax purposes will not change until next year. If you had more than one job on January 1, 2004 your principal place of employment is the job where you worked the most hours and earned the most income.

Example 2 - Jessie worked in Marion County on January 1, 2004. She quit that job and began a new one in Johnson County on February 10, 2004. She will enter the Marion County 2-digit code (49) as the county where she worked for 2004 even though she changed jobs during the year.

Principal Employment Income

You must figure your principal employment income if, on January 1, 2004, you *lived* in a county that *didn't* have a tax but *worked* in a county that *did* have a tax. You will be filling out Section 2 instead of Section 1. Your principal employment income is income you earned from your main work activity (job) for the entire year.

Example 3 - Jessie earned \$1,000 at her Marion County job from January 1 through February 2, 2004. She earned \$14,000 at her Johnson County job she began on February 10 and worked through year's end. Her principal employment income for the year subject to Marion county tax is \$15,000.

Example 4 - Steve earned \$15,000 from his full-time job. He also earned \$2,000 from a part-time job. If you work a part-time job and a full-time job at the same time, only the income earned from the job where you worked the most hours and made the most income will be principal employment income subject to tax. Steve's principal employment income that is subject to tax is \$15,000.

Additional Information

Deceased Individual Information

If the taxpayer and/or spouse died during 2004, and this return is being filed with his/her name on it, make sure to enter the month and day of death in the appropriate box located on the back of the IT-40EZ. For example, a date of death of January 9, 2004, would be entered as 01/09.

Note: If the taxpayer and/or spouse died before or after 2004, do not enter his/her date of death in this box.

Authorization Section

If someone other than you completed this tax return, you can give the Department permission to discuss your tax return with that person. Place a checkmark in the appropriate box on the back of the tax return. Also, you must enter that person's identification number in the boxes provided at the end of this section. Enter the person's social security number, federal identification number or preparer's tax identification number (PTIN) if completed by a professional preparer. If someone other than you completed this return, and you do not want the Department to discuss your return with that person, check the "No" box.

Signature Section

If this is a joint return, both you and your spouse must sign and date the tax return. Also, give us your daytime telephone number so we can call you if we have any questions about your tax return.

If a paid preparer completed this tax return for you, he/she must complete the paid preparer's signature section. The paid preparer must provide the name and address of the firm that he/she represents. Also, the preparer must sign and date the back of the tax return and provide his/her identification number (in the area below your signature). We also ask for the daytime telephone number of the preparer if you authorize us to discuss your tax return with the preparer.

Signing the decedent's tax return

If a joint return is filed by the surviving spouse, the surviving spouse should sign his/her name and after the signature write: "Taxpayer and Surviving Spouse".

If filing a return for a deceased individual, an executor or administrator appointed for the deceased's estate must file and sign the return (even if this isn't the <u>final</u> return), indicating their relationship after their signature (e.g. administrator).

If an executor or administrator has not been appointed, the person filing the return should sign and give their relationship to the deceased (e.g. "John Doe, nephew").

Unresolved Problems?

Use the Taxpayer Advocate

As prescribed by the Taxpayer Bill of Rights, the Department of Revenue has an appointed Taxpayer Advocate whose purpose is to facilitate the resolution of taxpayer complaints and problems. If you have a complex tax problem you have not been able to resolve through normal channels, or a tax assessment places an undue hardship on you, you may receive assistance from the Office of the Taxpayer Advocate. Submit supporting information and documents to: Indiana Department of Revenue, Office of the Taxpayer Advocate, P.O. Box 6155, Indianapolis, IN 46206-6155.

Please mail your completed return to: Indiana Department of Revenue P.O. Box 40 Indianapolis, IN 46206-0040







Remember your Sales and Use Tax Obligations. See instructions on page 6.

Indiana School Districts

The list below gives the school districts within each county in Indiana. If you are unable to determine your correct school district, you should contact your county auditor for assistance. Please enter your 4-digit number in the appropriate space on the front of your Indiana return.

Count	v	Dearb	orn	Gibso	n	Huntir	naton
	t Number and Name	1560	Sunman-Dearborn Comm	2725	East Gibson Sch Corp	3625	Huntington Co Comm
		1600	South Dearborn Comm	2735	North Gibson Sch Corp		
Adam	s	1620	Lawrenceburg Comm	2765	South Gibson Sch Corp	Jacks	on
0015	Adams Central Comm		C		*	3640	Medora Community
0025	North Adams Community	Decat	ur			3675	Seymour Community
0035	South Adams Schools	1655	Decatur Co Community	Grant		3695	Brownstown Central Comm
		1730	Greensburg Community	2815	Eastbrook Community	3710	Crothersville Community
Allen				2825	Madison-Grant United		
0125	M.S.D. Southwest Allen Co	DeKal	b	2855	Mississinewa Community	Jaspe	r
0225	Northwest Allen County	1805	DeKalb County Eastern	2865	Marion Community	3785	Kankakee Valley
0235	Fort Wayne Community		Community Sch Dist	5625	Oak Hill United	3815	Rensselaer Central
0255	East Allen County	1820	Garrett-Keyser-Butler			6630	West Central Sch Corp
9350	Timothy L Johnson Academy		Community	Green	e	8535	Tri-County Sch Corp
		1835	DeKalb County Central	2920	Bloomfield School District		
Bartho	olomew		United Sch Dist	2940	Eastern School District	Jay	
0365	Bartholomew Consolidated	7610	Hamilton Community	2950	Linton-Stockton Sch Corp	3945	Jay Sch Corp
0370	Flatrock-Hawcreek			2960	MSD Shakamak Schools		
4215	Edinburgh Community	Delaw		2980	White River Valley School	Jeffer	son
		1870	University Schools		District	3995	Madison Consolidated
Bento	n	1875	Delaware Community			4000	Southwestern Jefferson
0395	Benton Community	1885	Harrison-Washington	Hamil	ton		Consolidated
5995	South Newton		Community Sch Corp	3005	Hamilton Southeastern		
8535	TriCounty	1895	Liberty-Perry Community	3025	Hamilton Heights Sch Corp	Jennii	_
		1900	Cowan Comm Sch Corp	3030	Westfield-Washington Schools	4015	Jennings County Schools
Black	ford	1910	Mt. Pleasant Township	3055	Marion-Adams Schools		
0515	Blackford Community		Community Sch Corp	3060	Carmel Clay Schools	Johns	on
		1940	Daleville Community Schools	3070	Noblesville Schools	4145	Clark-Pleasant Comm
Boone	•	1970	Muncie Community Schools	9325	Options Charter School	4205	Center Grove Community
0615	Western Boone County					4215	Edinburgh Community
0630	Zionsville Community Schools	Duboi	s	Hanco	ock	4225	Franklin Community
0665	Lebanon Community Sch Corp	2040	Northeast Dubois County	3115	Southern Hancock Co	4245	Greenwood Community
3055	Marion-Adams	2100	Southeast Dubois County		Community Sch Corp	4255	Nineveh-Hensley-Jackson
		2110	Southwest Dubois County	3125	Greenfield Central Comm		United
Brown		2120	Greater Jasper Consolidated	3135	Mt Vernon Community		
0670	Brown County Sch Corp			3145	Eastern Hancock County	Knox	
		Elkha	rt		Community Sch Corp	4315	North Knox Sch Corp
Carrol	II	2155	Fairfield Comm Schools			4325	South Knox Sch Corp
0750	Carroll Consolidated Sch Corp	2260	Baugo Community Schools	Harris	on	4335	Vincennes Community
0755	Delphi Community Sch Corp	2270	Concord Community Schools	3160	Lanesville Community		
1180	Rossville Consolidated	2275	Middlebury Community Schools	3180	North Harrison Comm	Kosci	usko
8565	Twin Lakes Sch Corp	2285	Wa-Nee Community Schools	3190	South Harrison Comm	4345	Wawasee Community
		2305	Elkhart Community Schools	1300	Crawford Co Community	4415	Warsaw Community
Cass		2315	Goshen Community Schools			4445	Tippecanoe Valley
0815	Southeastern Sch Corp			Hendr		4455	Whitko Community
0875	Logansport Community	Fayett		3295	North West Hendricks	2285	Wa-Nee Community
0775	Pioneer Regional Sch Corp	2395	Fayette County Sch Corp	3305	Brownsburg Community	5495	Triton Sch Corp
2650	Caston Sch Corp			3315	Avon Community Sch Corp		
		Floyd		3325	Danville Community	LaGra	inge
Clark		2400	New Albany-Floyd	3330	Plainfield Community	4515	Prairie Heights Comm
0940	West Clark Community		County Consolidated Sch Corp	3335	Mill Creek Community	4525	Westview Sch Corp
1000	Clarksville Community	9320	Community Montessori Inc			4535	Lakeland Sch Corp
1010	Greater Clark County	_		Henry			
		Fount		3405	Blue River Valley Schools	Lake	
Clay		2435	Attica Consolidated Sch Corp	3415	South Henry Sch Corp	4580	Hanover Community
1125	Clay Community Schools	2440	Covington Community	3435	Shenandoah School Corp	4590	River Forest Community
2960	MSD Shakamak Schools	2455	Southeast Fountain	3445	New Castle Community	4600	Merrillville Comm Schls
		_		3455	C A Beard Memorial Sch Corp	4615	Lake Central Sch Corp
Clinto		Frank		6795	Union Sch Corp	4645	Tri Creek Sch Corp
1150	Clinton Central Sch Corp	2475	Franklin Co Community	8305	Nettle Creek Sch Corp	4650	Lake Ridge Schools
1160	Clinton Prairie Sch Corp	6895	Batesville Community			4660	Crown Point Community
1170	Frankfort Community	7950	Union County	Howa		4670	School City of East Chicago
1180	Rossville Consolidated			3460	Taylor Community	4680	Lake Station Community
		Fultor		3470	Northwestern Sch Corp	4690	Gary Community Sch Corp
Crawf		2645	Rochester Community	3480	Eastern Howard Comm	4700	Griffith Public Schools
1300	Crawford Co. Community	2650	Caston Sch Corp	3490	Western Sch Corp	4710	School City of Hammond
		4445	Tippecanoe Valley	3500	Kokomo-Center Township	4720	School Town of Highland
Davies		5455	Culver Community		Consolidated	4730	School City of Hobart
1315	Barr-Reeve Community	6620	Eastern Pulaski			4740	School Town of Munster
1375	North Daviess Comm Sch					4760	Whiting School City
1405	Washington Community					9300	Campagna Academy Charter
				10			School

Indiana School Districts Cont'd...

Count	v	Monta	omery				
	Number and Name	5835	North Montgomery Comm	Putna	m	Tippe	canoe
		5845	South Montgomery Comm	6705	South Putnam Community	7855	Lafayette Sch Corp
		5855	Crawfordsville Comm Schools	6715	North Putnam Community	7865	Tippecanoe Sch Corp
LaPor	te	3033	Crawfordsvine Commissendois	6750	Cloverdale Community	7875	West Lafayette Comm
4770	Cass Township Schools	Morga	n	6755	Greencastle Community	0395	Benton Community
4790	Dewey Township Schools	5900	Monroe-Gregg Sch Corp	0755	Greeneastic Community	9340	New Community School
4805	New Prairie United Sch Corp	5910	Eminence Consolidated	Rando	olph	7540	riew Community Benoof
4860	MSD New Durham Twp	0,10	Comm Sch Corp	6795	Union Sch Corp	Tiptor	1
4880	Prairie Township Schools	5925	MSD Martinsville Sch Corp	6805	Randolph Southern	7935	Northern Community
4925	Michigan City Area Schools	5930	Mooresville Con Sch Corp	6820	Monroe Central	1733	Sch Tipton Co
4940	South Central Community	4255	Nineveh-Hensley-Jackson	6825	Randolph Central	7945	Tipton Community Sch Corp
4945	LaPorte Community	7233	United	6835	Randolph Eastern	1743	Tipton Community Sen Corp
7150	John Glenn Sch Corp	Newto		0033	Randolph Eastern	Union	
,100	voim Gienn Sen Corp	5945	North Newton Sch Corp	Ripley	,	7950	Union County
Lawre	nce	5995	South Newton Sch Corp	6865	South Ripley Community	1730	emon county
5075	North Lawrence Comm	3773	South Newton Sen Corp	6895	Batesville Community	Vanda	erburgh
5085	Mitchell Community	Noble		6900	Jac-Cen-Del Community	7995	Evansville-Vanderburgh
5005	Witchen Community	6055	Central Noble Community	6910	Milan Community Schools	9315	Signature Learning Center Inc
Madis	on	6060	East Noble Sch Corp	1560	Sunman-Dearborn Comm	7313	Signature Learning Center Inc
5245	Frankton-Lapel Comm	6065	West Noble Sch Corp	1300	Summan Dearborn Comm	Vermi	llion
5255	South Madison Comm	4535	Lakeland Sch Corp	Rush		8010	North Vermillion Comm
5265	Alexandria Community	8625	Smith-Green Comm Sch	6995	Rush County Schools	8020	
5275	Anderson Community	8023	Simui-Green Commi Sch			8020	South Vermillion Comm
5280	Elwood Community	Ohio		3455	C A Beard Memorial Sch Corp	V!:	
2825	Madison-Grant United	Ohio	Dising Sun Ohio County	St lo	aanh	Vigo	V. G . G . G
2023	Wadison-Grant United	6080	Rising Sun-Ohio County	St. Jos	•	8030	Vigo County Sch Corp
Maria	_		Community	7150	John Glenn Sch Corp		
Mario		•		7175	Penn-Harris-Madison	Waba	
5300	MSD Decatur Township	Orang		7200	Sch City of Mishawaka	8045	Manchester Community Schls
5310	Franklin Township Comm	6145	Orleans Community Schools	7205	South Bend Community	8050	MSD Wabash County
5330	MSD Lawrence Township	6155	Paoli Community Sch Corp	7215	Union-North United Sch Dist	8060	Wabash City Schools
5340	MSD Perry Township	6160	Springs Valley Comm	4805	New Prairie United Sch Corp		
5350	MSD Pike Township			9360	Veritas Academy	Warre	n
5360	MSD Warren Township	Owen				8115	MSD Warren County
5370	MSD Washington Township	6195	Spencer-Owen Comm	Scott		0395	Benton Community Sch Corp
5375	MSD Wayne Township	6750	Cloverdale Community	7230	Scott Co Sch District No. 1	2440	Covington Community
5380	Beech Grove City Schools			7255	Scott Co Sch District No. 2		
5385	Indianapolis Public Schools	Parke				Warrio	ck
5400	Sch Town of Speedway	6260	Southwest Parke Comm	Shelb	у	8130	Warrick County Sch Corp
9330	Irvington Comm School	6300	Rockville Community	7285	Shelby Eastern Schools		
9370	21st Century Charter School	6310	Turkey Run Community	7350	Northwestern Consolidated	Washi	ington
9380	Christel House Academy	1125	Clay Community Schools	7360	Southwestern Consolidated	8205	Salem Community Schools
9390	Flanner House Elem School			7365	Shelbyville Central Schools	8215	East Washington Sch Corp
9395	The Imani School for	Perry		1655	Decatur Co Community	8220	West Washington Sch Corp
	Excellence	6325	Perry Central Community			0220	west washington ben corp
		6340	Cannelton City Schools	Spend	er	Wayn	9
Marsh	all	6350	Tell City-Troy Township	7385	North Spencer County	8305	Nettle Creek Sch Corp
5455	Culver Community	0000	ren eny rroy rownsmp	7445	South Spencer County	8355	Western Wayne Schools
5470	Argos Community Schools	Pike		7113	South Spencer County	8360	Centerville-Abington
5480	Bremen Public Schools	6445	Pike County Sch Corp	Starke		6300	Community Schools
5485	Plymouth Community	UT#J	. The county ben corp	7495	Oregon-Davis Sch Corp	8375	Northeastern Wayne
5495	Triton Sch Corp	Porter		7515	North Judson-San Pierre		2
7150	John Glenn Sch Corp	6460	MSD Boone Township	7515 7525	Knox Community Sch Corp	8385	Richmond Community
7215	Union-North United		Duneland Sch Corp	5455	Culver Community	\Malla	
7213	Ollon-North Ollited	6470	*	3433	Curver Community	Wells	6 1 W.II 6
Martin		6510	East Porter County	Ctaul		8425	Southern Wells Comm
Martin		6520	Porter Township	Steub		8435	Northern Wells Comm
5520	Shoals Community	6530	Union Township	7605	Fremont Community Schools	8445	MSD Bluffton-Harrison
5525	Loogootee Community	6550	Portage Township Schools	7610	Hamilton Community Schools		
		6560	Valparaiso Community	7615	MSD Steuben County	White	
Miami		4925	Michigan City Area	1835	DeKalb County Central	8515	North White Sch Corp
5615	Maconaquah Sch Corp	_			United Sch Dist	8525	Frontier Sch Corp
5620	North Miami Consolidated	Posey		4515	Prairie Heights Comm	8535	Tri-County School Corp
5625	Oak Hill United Sch Corp	6590	MSD Mount Vernon			8565	Twin Lakes Sch Corp
5635	Peru Community Schools	6600	MSD North Posey Co	Sulliv	an	0775	Pioneer Regional Sch Corp
		6610	New Harmony Town and	7645	Northeast Sch Corp		
Monro			Township Con Sch	7715	Southwest Sch Corp	Whitle	ey .
5705	Richland-Bean Blossom					8625	Smith-Green Comm Schls
	Community Sch Corp	Pulasi	ki	Switze	erland	8665	Whitley Co. Con Schools
5740	Monroe Co Community	6620	Eastern Pulaski Comm	7775	Switzerland County	4455	Whitko Community Sch Corp
		6630	West Central Sch Corp				

6630

5455

7515

West Central Sch Corp

North Judson-San Pierre

Culver Community

Indiana Department of Revenue 100 North Senate Avenue Indianapolis, IN 46204-2253



PRSRT STD
U.S. Postage
PAID
Indiana Dept.

of Revenue

Index

Where's Your Refund?
Use Tax 6
Unemployment Compensation Worksheet 7
Tax Record (for TeleFiling) T-5 & T-6
TeleFile Instructions T-4
Taxpayer Advocate 9
TaxFax 1
Signature Section 9
School District Numbers10 & 11
Sales and Use Tax Worksheet T-6 & 6
Rounding Figures 5
Renter's Deduction T-4 & 8
Public Hearing 2
Preparation Assistance 1
Nongame and Wildlife Fund 12 & 6
Mailing Address9
Line-By-Line Instructions5
Internet Address 2
Electronic Filing 2
Earned Income Credit 6
District Offices 1
Direct Deposit T-3 & 6
Deceased Taxpayers9
Credit Card Payment Information 7
County Tax Worksheet 3
County Tax Rates 4
County Tax Instructions 8
Automated Information Line 1
Authorization Section9
Address Changes (Moving?) 2

This booklet contains:

- Form IT-40EZ and Instructions
- County Tax Worksheet
- Mail-In Voter Registration Application
- TeleFile Record and Instructions

2004 IT-40EZ

Contributions to the Indiana Nongame Wildlife Fund

and bald eagles back to our skies and river otters to our waters. protect over 550 nongame and endangered wildlife species. Your contributions to the Fund have brought ospreys Donations to the Nongame Wildlife Fund assist the Indiana Department of Natural Resources to manage and

almost exclusively by donations to the Indiana State income tax check-off and direct donations. mented by the Wildlife Diversity Program rely on donations from individuals like yourself. The Program is funded These reintroduction programs as well as many other restoration, management, and educational projects imple-

St., Indianapolis, IN 46204. made payable to the Fund to: Nongame Wildlife Fund, Division of Fish and Wildlife, W-273, 402 West Washington If you would like to make a donation to the Fund, you may donate all or a portion of your tax refund on Line 15 of the IT-40EZ. To make a direct donation, you can also complete the form below and mail it with a check or money order

You can learn more about Indiana's Nongame Wildlife Program at www.wildlife.in.gov/

I (We) wish to donate \$	to the Indiana Nongame Wildlife Fund.	yame Wildlife Fund.
Name(s)		
Address		
City)	Z:- C-1-