Indiana Department of Revenue



Indiana Income Tax Return For Full-Year Indiana Residents with No Dependents

Forms and Instruction Booklet

Who Can File Indiana Form IT-40EZ?

If you:

✓ filed a federal Form 1040EZ,

- ✓ were a full-year Indiana Resident in 2000,
- have only Renter's Deduction and/or Unemployment Compensation Deduction,
- have only state and county tax withholding tax credits,

and \checkmark are filing for 2000,

... then you can file an IT-40EZ!

If you don't meet <u>all</u> of the above requirements, you can't file this form. Also, you may be eligible for certain deductions (such as home owner's Indiana property tax deduction, military service deduction, interest on U.S. Government obligations, etc.) and credits (such as college credit, credit for taxes paid to other states, etc.) that cannot be claimed on this return. If you cannot file this form you'll need to file either Form IT-40 for full-year Indiana residents or Form IT-40PNR for partyear and full-year nonresidents of Indiana. See the "Need Tax Forms or Information Bulletins?" section below for different ways to get forms.

Need Tax Forms or Information Bulletins?

Use Your Fax Machine

Indiana TaxFax: If you have access to a fax machine that has a telephone attached to it, call our fax-on-demand system at (317) 233-2329 from that telephone. The system allows you to receive state tax forms and information bulletins through the same fax machine on your call. It is available 24 hours a day, 7 days a week.

Use Your Personal Computer

Visit our web site on the Internet and download forms that you need. Our address is: http://www.state.in.us/dor/

Or visit a district office or call the Forms Order Request Line at (317) 615-2581 and request the Package IN-X CD-ROM. (Note: Your operating system must be Windows 95 or a later version.)

Use Your Telephone

To obtain forms by phone, call (317) 615-2581, 24 hours a day, 7 days a week. When calling the forms order request line be prepared to have the following information ready to leave on the voice mail system: name of form or form number needed, number of copies needed, contact person's name, daytime phone number, and a complete mailing address (including city, state and zip code.) Hearing impaired taxpayers may call our Telephone Device for the Deaf (TDD) Number, (317) 232-4952 to receive assistance or request information about their tax refund.

Use Your Local Library, Post Office or District Office

Tax forms may be available in your neighborhood at your local library or post office. They are also available at one of our district offices located in Bloomington, Clarksville, Columbus, Evansville, Fort Wayne, Kokomo, Lafayette, Merrillville, Muncie, South Bend and Terre Haute. These offices are open Monday - Friday between 8:15 a.m. and 4:30 p.m. Check local listings for location.

Need Help With Your Return?

Use Local Assistance

Visit any of the district offices mentioned above or take advantage of the Volunteer Income Tax Assistance (VITA) program or the Tax Counseling for the Elderly (TCE) program. These programs provide free tax return preparation help to low income, elderly and taxpayers with special needs. Volunteers will help fill out federal and state forms for those who qualify. You can find the nearest VITA/TCE location by calling the Internal Revenue Service at 1-800-829-1040. If you need assistance with your income tax return be sure to bring your W-2s, 1099s, or WH-18s and, if going to a district office, a copy of your completed federal tax return.

Use the Automated Information Line

You may call the Automated Information Line from a touch-tone telephone to access 1) status of refunds; 2) prerecorded tax topics; and 3) tax liability balances. Call (317) 233-4018 and follow the instructions. This touch-tone phone service is available beginning at 8:00 a.m. on Mondays through 10:00 p.m. on Saturdays. If you have a rotary phone, call (317) 232-2240 from 8:15 a.m. to 4:30 p.m., Monday through Friday, and a Department representative will help you.

The prerecorded tax topics include information on Collection Procedures, Business Registration Requirements and How to Register a Business, Payment Plan Procedures, Estimated Tax/IT-2210 Penalty, Use Tax Information, County Tax, and 2000 Tax Highlights.

To receive information on the daily balance due of a tax liability you will need a copy of your tax notice because you will need to enter the tax identification number or social security number shown on the notice.

Call Us

To receive help with basic tax questions, call us at (317)232-2240 Monday - Friday between the hours of 8:15 a.m. to 4:30 p.m.

Internet

If you need help deciding which form to file, or to get information bulletins or policy directives on specific topics, visit our web site at:

http://www.state.in.us/dor/

Ready To File Your Return?

Use the Electronic Filing Program

More than 553,000 Indiana taxpayers took advantage of the 1999 Electronic Filing Program to file their state and federal individual income tax returns electronically.



This program provides Indiana taxpayers the opportunity to file their federal and state tax returns electronically and receive

their Indiana refund in about half the time it takes to process paper...even less if you use **direct deposit**, which deposits your refund directly into your bank account. Even if there is an amount due on either return, Indiana taxpayers can still file electronically and feel comfortable knowing the returns were received by the IRS and the Indiana Department of Revenue.

Contact your tax preparer to see if they provide this service. Or, if you complete your own return, many preparers, banks, and credit unions throughout Indiana will transmit your return electronically for you.

Where s Your Refund?

The Automated Information Line allows you to check on the status of your refund. *Important:* You will need a copy of your completed tax return because you will need to know the first social security number shown on your return and the exact amount of your refund in whole dollars.

When you call (317) 233-4018 you will receive the latest information available on the status of your refund. This touchtone phone service is available beginning at 8 a.m. Monday through 10 p.m. Saturday. *Please wait approximately 12 weeks from the date you filed your return before calling to check on the status of your refund.* If you have a rotary phone, you may call (317) 232-2240 from 8:15 a.m. to 4:30 p.m., Monday through Friday, and a Department representative will help you.

A refund directly deposited to your bank account may be listed on you bank statement as a credit, deposit, etc. If you have received information from the Department that your refund has been issued, and you are not sure if it has been deposited in your bank account, call the ACH Section of your bank or financial institution for clarification.

Moving?

If you move to a new address after you file your tax return and do not have a forwarding address on file with the post office, the Department needs to know where to send your refund check and a tax booklet for next year. You can tell us your new address by calling the Department at (317) 232-2240, visiting a district office near you, writing to us at: Indiana Department of Revenue, IGCN Room N105, 100 N. Senate Ave., Indpls, IN 46204, or change it over the internet at:

http://www.state.in.us/dor/assist/chng_address.htm

Unresolved Problems?


Use the Taxpayer Advocate

As prescribed by the Taxpayer Bill of Rights, the Department of Revenue has an appointed Taxpayer Advocate whose purpose is to facilitate the resolution of taxpayer complaints and problems. If you have a complex tax problem you have not been able to resolve through normal channels, or a tax assessment places an undue hardship on you, you may receive assistance from the Office of the Taxpayer Advocate. Submit supporting information and documents to: Indiana Department of Revenue, Office of the Taxpayer Advocate, P.O. Box 6155, Indianapolis, IN 46206-6155.

Public Hearing Mark June 19, 2001 on your calendar now!

In accordance with the Indiana Taxpayer Bill of Rights, the Department will conduct an annual public hearing on Tuesday, June 19, 2001. Please come and share your ideas on how the Department of Revenue can better administer Indiana tax laws. The hearing will be held at 9:00 a.m. in Rooms 1 & 2 of the Conference Center, Indiana Government Center South, 402 West Washington Street, Indianapolis, Indiana. If you can't attend, please submit your concerns in writing to: Indiana Department of Revenue, Commissioner's Office, 100 North Senate Avenue, Indianapolis, Indiana 46204.

Remember your Sales and Use Tax Obligations. See instructions on page 4.



Before You Begin

Important: Complete your federal tax return first.
Please use ink.

Name, Address and Social Security Number

Please print your name and current address neatly in ink.

P.O. Box

Enter your box number instead of your street address **only** if your post office does not deliver mail to your home.

Filling in the Boxes

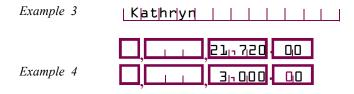
If you are handwriting letters and numbers in the boxes, please print your letters and numbers neatly. Make sure there is only one letter or number in each box.



If a line does not apply to you, leave it blank. **Do not** use dashes or other symbols to indicate that you have no entry for that line.

Using a Typewriter

If you wish to use a typewriter to complete this form, you must make entries in the appropriate areas on the form but may type over the individual boxes in that area. Please note the total number of boxes in each field as our processing system will recognize that many characters for each field.



Please round off your amounts to the nearest dollar.

To do this, drop amounts of less than 50¢.

• Example: \$432.49 rounds down to \$432.00.

Increase amounts of 50¢ or more to the next higher dollar.

• Example: \$432.50 rounds up to \$433.00.

Foreign Addresses

The US Post Office requires the full foreign country name to appear in all addresses. Standard two-character abbreviations for provinces and territories should be entered in the "State" area on the tax return.

Refund Check Address

Your refund check will be issued in the name(s), address and social security number(s) shown on the front of your tax return. Correct and legible information is important. Any wrong information will cause problems and delay your refund.

School District Number

Enter the 4-digit school district number for where the primary taxpayer lived on January 1, 2000. Primary taxpayer is the first name listed at the top of the tax return.

It is important that you enter the correct school district number. This information is used for statistical tracking purposes in order to determine possible school funding needs and changes.

The list of school district numbers can be found on pages 10 and 11. Note: If the primary taxpayer did not live in Indiana on January 1, 2000, enter the code number "9999". If the school district is not entered, the processing of your return will be delayed.

County Information

Enter the 2-digit code numbers for the county(s) where you and your spouse, if married, lived and worked on January 1, 2000. You can find these code numbers on the chart on page 6.

See the instructions on page 8 for more information, including the definitions of the county where you live and work.

Attaching W-2s

Staple your W-2s, 1099s or WH-18s to the form in the space to the left of lines 1 through 15 on the front of form IT-40EZ. To help us process your form please make sure these attachments don't cover the county box information above line 1 or the boxes at the bottom of the form under line 15.

Mail your completed return to:



Indiana Department of Revenue P.O. Box 40 Indianapolis, IN 46206-0040

Line-By-Line Instructions

Important: Complete Your Federal 1040EZ First.

Line 1

Enter your federal adjusted gross income from federal Form 1040EZ, line 4.

Line 2

Enter the amount from line 3 of the Indiana Deduction Worksheet from the back of Form IT-40EZ.

Line 3

Subtract any line 2 deduction(s) from the amount on line 1. If the answer is less than zero, leave the line blank.

Line 4

Exemptions: Enter \$1,000 if filing a single return and \$2,000 if filing a joint return. *Note*: You are always eligible to claim a full \$1,000 personal exemption on your Indiana IT-40EZ (even if your parents or someone else can also claim you on their return.)

Line 6

Multiply the amount on line 5 by .034 (3.4%) and enter the result here.

Line 7

Complete the County Tax Worksheet on page 5. Add the amounts on the worksheet from Section 1, line 4 and Section 2, line 6 and enter the total here.

Line 8 - Use Tax Due on Out-of-State Purchases

If, while a resident of Indiana, you made purchases outside Indiana by mail order, through radio or television advertising, over the Internet or directly from an out-of-state company, those purchases may be subject to Indiana sales and use tax if sales tax was not paid at the time of purchase. This tax, called "use" tax, is figured at 5%.

When you make purchases from a company in Indiana, that company is responsible for collecting the Indiana sales tax from you. When you make purchases from an out-of-state company, YOU are responsible for making sure the use tax is paid. Either the out-of-state company collects the tax from you or you must pay the tax directly to the State of Indiana.

Note: Do not include the following items on the worksheet: automobiles, watercraft, aircraft and trailers. A credit for taxes previously paid is not allowed for these items required to be titled, registered or licensed in Indiana. For more information regarding use tax call (317) 233-4015.

To figure your tax you should complete the worksheet below. If you did pay sales tax to the state where the item was originally purchased you are allowed a credit against your Indiana use tax for an amount up to 5% (.05).

Line 10

Add the Indiana state income tax withholding amounts, which are usually found in box 18 of your W-2 forms, and enter the total in box 10a on this line. Next, add the Indiana county income tax withholding amounts, which are usually found in box 21 of your W-2 forms, and enter this total in box 10b on this line. Add the amounts in both boxes and enter the total on line 10.

Line 11

If line 10 is larger than line 9 you have an overpayment. Subtract line 9 from line 10 and enter the total here.



Line 12 - Contribution To Indiana Nongame And Endangered Wildlife Fund

The Nongame and Endangered Wildlife Fund gives you an opportunity to contribute to the conservation of wildlife that is endangered or not hunted, such as bald eagles, river otters, spotted turtles and songbirds. If you wish to contribute any part of your overpayment from Form IT-40EZ, line 11, just enter the amount of your donation on line 12. Your donation must be at least \$1.00.

If you do not have a refund, but want to support the Nongame and Endangered Wildlife Program, *do not change your tax return*. You can make a contribution to the Nongame and Wildlife Fund by completing the coupon on the back of this booklet.

Continued on page 7

Sales/Use Tax Worksh List all purchases of property from out-o									
Description of Personal Property Purchased	Purchase Price of Property								
1. Total purchase price of property subject to the sales/use tax		1							
2. Sales/use tax: Multiply line 1 by .05 (5%)		2							
3. Sales tax previously paid on the above items (up to 5% per item)		3							
4. Total amount due: Subtract line 3 from line 2. Carry to Form IT-40EZ, lir	ne 8	4							

County Tax Worksheet for IT-40EZ filers

See instructions on page 8

Important: If the county(s) where you and/or your spouse lived and worked on January 1, 2000, is listed on the chart on page 6 with a **rate** by its name, complete this worksheet. If the county where you both lived <u>and</u> worked has **NA** by its name, don't complete this worksheet. You won't owe a county tax. See the instructions on page 8 for more information.

	ection 1: Complete if, on January 1, 2000, you and/or yo had adopted a county income tax (it has a rat											
	Tour county of residence as of January 1, 2000. Inter 2-digit* county code number.		Duse's county of residence 0. Enter 2-digit* county co									
	*See the County Tax Chart on the back of this wo	rkshe	eet to find your 2-digit count	y code number.								
1.	Enter from line 5 of IT-40EZ your share of the income amount. Note: If both you and your spouse lived in the same county on January 1, figure your tax by entering the line 5 amount		Column A - Yours	Column B - Spouse's								
	from Form IT-40EZ on line 1A only (you won't have to complete Column B)	1A		1B								
2.	Enter the resident rate from the county tax chart on page 6 for the county code number shown above	2A		2B								
3.	Multiply the income on line 1A/B by the rate on line 2A/B	3A	· ·	3B								
4.	Add lines 3A and 3B. Enter here and on Form IT-40EZ, line 7.		>	4								
Section 2: Complete if, on January 1, 2000, you and/or your spouse were a resident of a county that had not adopted a county income tax, but you and/ or your spouse worked in an Indiana county that had adopted a county income tax. Note: If you didn't live or work in a county that has a tax, you will not owe a county tax.												
	adopted a county income tax, but you and/ or adopted a county income tax. Note: If you d not owe a county tax.	you idn 1	r spouse <i>worked</i> in an t live <i>or</i> work in a count	Indiana county that <i>had</i> by that has a tax, you will								
Y	adopted a county income tax, but you and/ or adopted a county income tax. Note: If you d	Spo Jan num	ouse's county of principa uary 1, 2000. Enter 2-dig	Indiana county that had by that has a tax, you will al employment as of it* county code								
Y J n	adopted a county income tax, but you and/ or adopted a county income tax. Note: If you d not owe a county tax. Tour county of principal employment as of anuary 1, 2000. Enter 2-digit* county code umber. *See the County Tax Chart on page 6 to Enter your wage, salaries, tips and/or commission income from	Spo Jan num	ouse's county of principa uary 1, 2000. Enter 2-dig	Indiana county that had by that has a tax, you will al employment as of it* county code								
Y J n	adopted a county income tax, but you and/ or adopted a county income tax. Note: If you d not owe a county tax. Your county of principal employment as of anuary 1, 2000. Enter 2-digit* county code umber. *See the County Tax Chart on page 6 to	Spo Jan num	buse's county of principal uary 1, 2000. Enter 2-dignour 2-digit county code nun	Indiana county that had by that has a tax, you will all employment as of it* county code								
Y J n	adopted a county income tax, but you and/ or adopted a county income tax. Note: If you d not owe a county tax. Tour county of principal employment as of anuary 1, 2000. Enter 2-digit* county code umber. *See the County Tax Chart on page 6 to Enter your wage, salaries, tips and/or commission income from your principal employment for the year. This income will be	Spo Jan num	buse's county of principal uary 1, 2000. Enter 2-dignour 2-digit county code nun	Indiana county that had by that has a tax, you will al employment as of it* county code Column B - Spouse's								
Y J n	adopted a county income tax, but you and/ or adopted a county income tax. Note: If you d not owe a county tax. Your county of principal employment as of anuary 1, 2000. Enter 2-digit* county code umber. *See the County Tax Chart on page 6 to Enter your wage, salaries, tips and/or commission income from your principal employment for the year. This income will be included on Form IT-40EZ, line 1. See instructions on page 9 Exemption	Sport Jan num find y	ouse's county of principal uary 1, 2000. Enter 2-dignour 2-digit county code nun Column A - Yours	Indiana county that had by that has a tax, you will all employment as of it* county code Column B - Spouse's								
1.	adopted a county income tax, but you and/ or adopted a county income tax. Note: If you do not owe a county tax. Your county of principal employment as of anuary 1, 2000. Enter 2-digit* county code umber. *See the County Tax Chart on page 6 to Enter your wage, salaries, tips and/or commission income from your principal employment for the year. This income will be included on Form IT-40EZ, line 1. See instructions on page 9 Exemption Line 1 minus line 2	Spot Jan num find y 1A 2A 3A	ouse's county of principal uary 1, 2000. Enter 2-dignour 2-digit county code nun Column A - Yours	Indiana county that had by that has a tax, you will all employment as of it* county code Column B - Spouse's 1B 2B 1,000								
1. 2. 3.	adopted a county income tax, but you and/ or adopted a county income tax. Note: If you do not owe a county tax. Your county of principal employment as of anuary 1, 2000. Enter 2-digit* county code umber. *See the County Tax Chart on page 6 to Enter your wage, salaries, tips and/or commission income from your principal employment for the year. This income will be included on Form IT-40EZ, line 1. See instructions on page 9 Exemption	Spot Jan num	ouse's county of principal uary 1, 2000. Enter 2-dignour 2-digit county code nun Column A - Yours	Indiana county that had by that has a tax, you will all employment as of it* county code Column B - Spouse's 18 28 1,000								

2000 Indiana County Income Tax Rates and County Codes *These rates have changed from last year's chart.

		ı	•
County	County	Resident	Nonresident
<u>Code</u>	<u>Name</u>	<u>Rate</u>	<u>Rate</u>
01	Adams	.008	.0035
02	Allen	.01	.0055
03	Bartholomew	.01	.0025
04	Benton	.0125	.005
05	Blackford	.0125	.005
06	Boone	.01	.0025
07	Brown	.0125	.005
08	Carroll	.011	.0035
09	Cass	.0125	.005
10	Clark	NA	NA
11	Clay	.01	.0025
12	Clinton	.0125	.005
13	Crawford	.01	.005
14	Daviess	.01	.0025
15	Dearborn	.006	.0015
16	Decatur	.0125	.005
17	DeKalb	.0125	.005
18	Delaware	.008	.0035
19	Dubois	.01	.0055
20	Elkhart	.0125	.005
21	Fayette	.01	.0025
22	Floyd	.003	.003
23	Fountain	.01	.0025
24	Franklin	.0125	.005
25	Fulton	.01175	.00425
26	Gibson	.005	.005
27	Grant	.01	.0025
28	Greene	.01	.0025
29	Hamilton	.01	.0025
30	Hancock	.0115*	.0023
31	Harrison	.01	.005
32	Hendricks	.0125	.005
33		.0125	.005
	Henry		
34	Howard	.009	.00375
35	Huntington	.01125*	.00375*
36	Jackson	.0135	.005
37	Jasper	.01	.0025
38	Jay	.0125	.005
39	Jefferson 	NA 0405	NA
40	Jennings	.0125	.005
41	Johnson	.01	.0025
42	Knox	.0025	.0025
43	Kosciusko	.008*	.003125*
44	LaGrange	.0125	.005
45	Lake	NA	NA
46	LaPorte	.0095	.007
47	Lawrence	.01	.0025
48	Madison	.0095*	.002375*
49	Marion	.007	.00175
50	Marshall	.01	.0025
51	Martin	.01	.004

County	County	Resident	Nonresident
Code	Name	Rate	Rate
52	Miami	.0085	.004
53	Monroe	.01	.004
54	Montgomery	.01	.0025
55	Morgan	.01	.0025
56	Newton	.01	.0025
57	Noble	.01	.0025
58	Ohio	.01	.0025
59	Orange	.0125	.005
60	Owen	.0125	.005
61	Parke	.0125	.005
62	Perry	.01	.00625
63	Pike	.004	.004
64	Porter	NA	NA
65	Posey	NA	NA
66	Pulaski	.0155	.005
67	Putnam	.0125	.005
68	Randolph	.0125	.005
69	Ripley	.0125	.005
70	Rush	.0125	.005
71	St. Joseph	.0065*	.003125*
72	Scott	.01	.0025
73	Shelby	.0125	.005
74	Spencer	.005	.005
75	Starke	.00675*	.00425*
76	Steuben	.01	.0025
77	Sullivan	NA	NA
78	Switzerland	.0095*	.002375*
79	Tippecanoe	.01	.0055
80	Tipton	.0125	.005
81	Union	.0125	.005
82	Vanderburgh	.01	.0025
83	Vermillion	.001	.001
84	Vigo	NA	NA
85	Wabash	.0125	.005
86	Warren	.0125	.005
87	Warrick	.00425*	.00425*
88	Washington	.0125	.005
89	Wayne	.0125	.005
90	Wells	.0125	.005
91	White	.0125	.005
92	Whitley	.012	.0045

00	All Other States										
except the following:											
94	Illinois										
95	Kentucky										
96	Michigan										
97	Ohio										
98	Pennsylvania										
99	Wisconsin										

Line-by-Line Instructions cont'd...

Line 13


Subtract any line 12 donation from the overpayment on line 11. This is your refund.

Line 14 - Direct Deposit

If you want your refund directed into your bank account, complete lines 14a, b and c.

- a) The routing number is 9 (nine) digits, with the first two digits of the number beginning with 01 through 12 or 21 through 32. Do not use a deposit slip to verify the number because it may have internal codes as part of the actual routing number. The sample check below has the routing number identified.
- b) The account number can be up to 17 digits. Omit any hyphens, accents and special symbols. Enter the number from left to right and leave any unused boxes blank. The account number is identified on the sample check below.
- c) Check the appropriate box for the type of account you are making your deposit to: either a checking account or savings account.

Note: The routing and account numbers may appear in different places on your checks.



Line 15 - Amount You Owe

There are several ways you can pay the amount you owe.

If sending a check, money order or cashiers check, make it payable to: Indiana Department of Revenue. Paperclip the payment to the bottom left-hand side of the front of the return. If you don't have a paperclip, just include it loose in the envelope. **Do not** staple it to the return. **Do not** send cash.

Credit Card Payment Options - You will now be able to pay the *Amount You Owe* on line 15 with one of four major credit cards. You can do this by using a touch-tone telephone or the internet. You can use American Express, Discover, MasterCard or Visa.

To pay by credit card, call 1-866-729-4682 toll-free and follow the instructions. You can also make a credit card payment directly over the internet at the following address:

http://www.state.in.us/dor/epay

Aconvenience fee will be charged by the credit card processor based on the amount you are paying. You will be told what the fee is and you will have the option to either cancel or continue the credit card transaction.

No payment is due if you owe less than \$1.00.

Note: You may owe penalty and interest if you file past the April 16, 2001 due date. Also, if you owe more than \$400, a penalty for the underpayment of estimated tax may be due. We will bill you if any of these penalties or interest are due. You also have the option to file the Form IT-40 and pay any penalties and interest due with that filing. See the "Need Tax Forms ...?" section on page 1 for options on how to get this form.

Mail your completed return to:

Indiana Department of Revenue
P.O. Box 40
Indianapolis, IN 46206-0040

Unemployment Compensation Worksheet *M* Note: If you were married but filing separately, and you lived with your spouse at any time during 2000, enter -0- on line 3 of the worksheet. However, if you were married but filing separately, and lived apart from your spouse the entire year, enter \$12,000 on line 3. You II need your federal Form 1040EZ to complete lines 1 and 2 below. 1. Enter the unemployment compensation from your federal Form 1040EZ, line 3 1 2. Enter the amount from your federal Form 1040EZ, line 4 2 3. Enter \$12,000 if single, or \$18,000 if married filing a joint return 4. Subtract line 3 from line 2. If zero or less, enter -0-4 5 5. Enter one-half (1/2) of the amount on Line 4 6. Taxable unemployment compensation for Indiana purposes: enter the amount from either line 1 or line 5, whichever is smaller 6 7. Subtract line 6 from line 1. Carry this amount to the back of Form IT-40EZ. Enter it on line 2 of the Indiana Deduction Worksheet 7

Indiana Deduction Worksheet Instructions Located on Back of Form IT-40EZ

Line 1 - Renter s Deduction

You may be able to take the renter's deduction if:
a) you paid rent on your principal place of residence, **and**

b) the place you rented was subject to Indiana property tax.

Your "principal place of residence" is the place where you have your true, fixed, permanent home and where you intend to return after being absent.

- If you rented a mobile home or paid rent on a lot for your mobile home, you may claim the renter's deduction if the above requirements are met.
- Rent paid for summer or vacation homes is not deductible.

You cannot claim the renter's deduction if the rental property was exempt from Indiana property tax. Examples of this type of property are:

- a) government owned housing, including Section 8 housing;
- b) property owned by a nonprofit organization;
- c) student housing;
- d) property owned by a cooperative association; or
- e) property located outside of Indiana.

The renter's deduction is the actual amount of rent paid or \$2,000, whichever is *less*. You must complete all the information on the worksheet. If you moved during the year or had more than one landlord, you must list the same information for each place that you rented. Attach additional sheets if necessary.

Important: You must maintain copies of your rental receipts, landlord identifying information, and lease agreements as the Department can require you to provide this information.

Line 2 - Nontaxable Portion of Unemployment Compensation

If you reported unemployment compensation on line 3 of your federal income tax return, Form 1040EZ, then this amount is also included on line 1 of Form IT-40EZ. Indiana may tax a different amount of income than is taxed on your federal return. Complete the worksheet on page 7 to determine the amount of your deduction.

County Tax Worksheet Instructions

If, on January 1, 2000, you and/or your spouse lived or worked in an Indiana county that had a county tax, then you must complete this worksheet. The counties that have a tax are listed on page 6 with their tax rates. *Note: If the county on the chart has the initials NA in the rate columns, this means it doesn t have a county tax.* Its name is listed there so you can find the 2-digit code number for your county for the top of the IT-40EZ. Also, code number **00** is to be used by Indiana residents who worked out-of-state unless they live in the states listed on the bottom of the chart on page 6.

County of Residence

Your county of residence is the county where you maintained your home on January 1, 2000. If you had more than one home in Indiana on this date, then your county of residence as of January 1, 2000 was:

- a) where you were registered to vote. If this did not apply, then your county of residence was:
- b) where your personal automobile was registered. If this did not apply, then your county of residence was:
- c) where you spent the majority of your time in Indiana during 2000

If you moved to another Indiana county after January 1, 2000, your county of residence for tax purposes will not change until next year.

- If, on January 1, 2000, you lived in a county that has a tax, then
 you will owe county tax on all of your Indiana adjusted gross
 income.
- If, on January 1, 2000, you lived in a county that has no tax, then county tax will be figured on your income from your principal employment if the county where you worked on January 1, 2000 has a tax.

Special Note to Married Taxpayers Filing a Joint Return

- If you lived in different counties on January 1, 2000, both of you need to figure your county tax separately on Section 1.
- If both of you lived in a county on January 1, 2000 that had no tax but worked in a county that did have a tax, you must figure your tax separately on Section 2.

Section 1 Instructions Line 1

- If you are filing a single return, enter on line 1A the amount from Form IT-40EZ, line 5.
- If you are filing a joint return and you *both* lived in the same county that has a tax on January 1, 2000, enter on line 1A the amount from Form IT-40EZ, line 5. Leave Column B blank.
- If you are filing a joint return and you lived in different counties on January 1, 2000, then enter your share of the income on line 5 of the IT-40EZ. See how to do this in Example 1 below.

Example 1: On January 1, 2000, Jim and Rita lived in different counties. Their share of the income on line 5 of their IT-40EZ is figured in the following way:

			IT-40EZ
Breakdown	Jim's	Rita's	Line 5 Total
wages	\$23,000	\$21,000	\$44,000
interest	+ 40	+ 40	+ 80
renter's deduction	- 750	- 750	- 1,500
exemption	<u>- 1,000</u>	<u>-1,000</u>	<u>- 2,000</u>
totals	\$21,290	\$19,290	\$40,580*

Jim will enter \$21,290 on line 1A and Rita will enter \$19,290 on line 1B. (* This is their IT-40EZ line 5 amount.)

County Where You Worked

Your county of principal employment is the county where your main place of business was located or where your main work activity was performed on January 1, 2000. If you began working in another county after January 1, 2000, the county where you worked for tax purposes will not change until next year. If you had more than one job on January 1, 2000 your principal place of employment is the job where you worked the most hours and earned the most income.

Example 2 - Jessie worked in Marion County on January 1, 2000. She quit that job and began a new one in Johnson County on February 10, 2000. She will enter the Marion County 2-digit code (49) as the county where she worked for 2000 even though she changed jobs during the year.

Principal Employment Income

You must figure your principal employment income if, on January 1, 2000, you *lived* in a county that *didn t* have a tax but *worked* in a county that *did* have a tax. You will be filling out Section 2 instead of Section 1. Your principal employment income is income you earned from your main work activity (job) for the entire year.

Example 3 - Jessie earned \$1,000 at her Marion County job from January 1 through February 2, 2000. She earned \$14,000 at her Johnson County job she began on February 10 and worked through year's end. Her principal employment income for the year subject to county tax is \$15,000.

Example 4 - Steve earned \$15,000 from his full-time job. He also earned \$2,000 from a part-time job. If you work a part-time job and a full-time job at the same time, only the income earned from the job where you worked the most hours and made the most income will be principal employment income subject to tax. Steve's principal employment income that is subject to tax is \$15,000.

Additional Information

Deceased Individual Information

If the taxpayer and/or spouse died during 2000, and this return is being filed with their name on it, make sure to enter the month and day of death in the appropriate box located on the back of the IT-40EZ. For example, a date of death of January 9, 2000, would be entered as 01/09. **Note:** If the taxpayer and/or spouse died before or after 2000, do not enter their date of death in this box.

Motor Vehicle Information

Indiana law requires you to give certain information about all motor vehicles you owned or leased on December 31, 2000, when you file your income tax return. For purposes of this section a motor vehicle is a car, van, motorcycle or truck having a declared gross weight of 11,000 pounds or less. These vehicles are subject to the motor vehicle excise tax. Also, motor vehicles leased for more than thirty (30) days should be included in this section. A leased motor vehicle should be registered in the state where you reside. Not completing this section could cause a delay in processing your return.

Authorization Section

If someone other than you completed this tax return, you can give the Department permission to discuss your tax return with that person. Place a checkmark in the appropriate box on the back of the tax return. Also, you must enter that person's identification number in the boxes provided at the end of this section. Enter the person's social security number, federal identification number or preparer's tax identification number (PTIN) if completed by a professional preparer. If someone other than you completed this return, and you do not want the Department to discuss your return with that person, check the "No" box.

Signature Section

If this is a joint return, both you and your spouse must sign and date the tax return. Also, give us your daytime telephone number so we can call you if we have any questions about your tax return.

If a paid preparer completed this tax return for you, he/she must complete the paid preparer's signature section. The paid preparer must provide the name and address of the firm that he/she represents. Also, the preparer must sign and date the back of the tax return and provide his/her identification number (in the area below your signature). We also ask for the daytime telephone number of the preparer if you authorize us to discuss your tax return with the preparer.

Signing the decedent's tax return

If a joint return is filed by the surviving spouse, the surviving spouse should sign his/her name and after the signature write: "Taxpayer and Surviving Spouse".

If filing a return for a deceased individual, an executor or administrator appointed for the deceased's estate must file and sign the return (even if this isn't the <u>final</u> return), indicating their relationship after their signature (e.g. administrator.)

If an executor or administrator has not been appointed, the person filing the return should sign and give their relationship to the deceased (e.g. "John Doe, nephew".)



Indiana School Districts

The list below gives the school districts within each county in Indiana. If you are unable to determine your correct school district, you should contact your county auditor for assistance. Please enter your correct number in the appropriate space on the front of your Indiana return.

County		Dearb	orn	Grant		Jasper					
District Number and Name		1560	Sunman-Dearborn Comm.	2815	Eastbrook Community	3785	Kankakee Valley				
— Distric	t rumber and rume	1600	South Dearborn Comm.	2825	Madison-Grant United	3815	Rensselaer Central				
Adam	ıs	1620	Lawrenceburg Comm.	2855	Mississinewa Community	6630	West Central				
0015	Adams Central Comm.	1020	Edwichecourg Commi.	2865	Marion Community	8535	TriCounty				
0025	North Adams Community	Decat	ur	5625	Oak Hill United	0000	Tireduity				
0035	South Adams	1655	Decatur Co. Community			Jay					
		1730	Greensburg Community	Green	ne	3945	Jay				
Allen			,	2920	Bloomfield School District						
0125 M.S.D. Southwest Allen Co.		DeKa	b	2940	Eastern School District	Jeffer	son				
0225			DeKalb County Eastern	2950	Linton-Stockton	3995	Madison Consolidated				
0235	Fort Wayne Community		Community	2960	M.S.D. Shakamak	4000	Southwestern Jefferson				
0255	East Allen County	1820	Garrett-Keyser-Butler	2980	White River Valley School		Consolidated				
	,		Community		District						
Barth	olomew	1835	DeKalb County Central			Jennii	ngs				
0365	Bartholomew Consolidated		United	Hamil	ton	4015	Jennings County				
0370	Flatrock-Hawcreek	7610	Hamilton Community	3005	Hamilton Southeastern		ç ,				
4215	Edinburgh Community		•	3025	Hamilton Heights	Johns	on				
	,	Delav	vare	3030	Westfield-Washington	4145	Clark-Pleasant Comm.				
Bento	n	1875	Delaware Community	3055	Marion-Adams	4205	Center Grove Community				
0395	Benton Community	1885	Harrison-Washington	3060	Carmel-Clay	4215	Edinburgh Community				
5995	South Newton		Community	3070	Noblesville	4225	Franklin Community				
8535	TriCounty	1895	Liberty-Perry Community			4245	Greenwood Community				
		1900	Cowan Community	Hance	ock	4255	Nineveh-Hensley-Jackson				
Black	ford	1910	Mt. Pleasant Township	3115	Southern Hancock Co.	.200	United				
0515	Blackford Community	1,10	Community	0110	Community		Cinica				
5515	_ montora Community	1940	Daleville Community	3125	Greenfield Central Comm.	Knox					
Boon	9	1970	Muncie Community	3135	Mt. Vernon Community	4315	North Knox				
0615	Western Boone County	1770	Wanter Community	3145	Eastern Hancock County	4325	South Knox				
0630	Eagle-Union Community	Duboi	e.	3143	Community	4335	Vincennes Community				
0665	Lebanon Community	2040	Northeast Dubois County		Community	isse incomes community					
3055	Marion-Adams	2100	Southeast Dubois County	Harris	son	Kosci	usko				
3033	Marion / Karns	2110	Southwest Dubois County	3160	Lanesville Community	4345	Wawasee Community				
Brown		2120	Greater Jasper Consolidated	3180	North Harrison Comm.	4415	Warsaw Community				
0670	Brown County	2120	Greater Jasper Consolidated	3190	South Harrison Comm.	4445	Tippecanoe Valley				
0070	Blown County	Elkha	rt	1300	Crawford Co. Community	4455	Whitko Community				
Carro	II	2155	Fairfield Commuity	1300	Clawford Co. Community	2285	Wa-Nee Community				
0750	Carroll Consolidated	2260	Baugo Community	Hend	ricke	5495	Triton				
0755	Delphi Community	2270	Concord Community	3295	Northwest Hendricks	3473	THOI				
1180	Rossville Consolidated	2275	Middlebury Community	3305	Brownsburg Community	LaGrange					
8565	TwinLakes	2285	Wa-Nee Community	3315	Avon Community	4515 Prairie Heights Comm					
8303	Twilldres	2305	Elkhart Community	3325	Danville Community	4525	Westview				
Cass		2303			•	4525	Lakeland				
0815	Southeastern	2313	Goshen Community	3330 3335	Plainfield Community Mill Creek Community	4333	Lakeland				
0875	Logansport Community	Eavet	to.	3333	Will Creek Community	Lake					
0775	Pioneer Regional Sch.	Fayet		Цопп			Hanassan Camananita				
2650	Caston	2395	Fayette County	Henry	Blue River Valley	4580 4590	Hanover Community				
2030	Caston	Eloud		3405	•		River Forest Community				
Clark		Floyd	Name Alleger Floor	3415	South Henry	4600	Merrillville				
Clark		2400	New Albany-Floyd	3435	Shenandoah School Corp.	4615	Lake Central				
0940	West Clark Community		County Consolidated	3445	New Castle Community	4645	Tri Creek				
1000	Clarksville Community	E	ain	3455	Charles A. Beard Memorial	4650	Lake Ridge				
1010	Greater Clark County	Fount	ain Attica Consolidated	6795	Union Nottle Creek	4660 4670	Crown Point Community				
Class		2435		8305	Nettle Creek	4670	School City of East Chicago				
Clay	Clay Committee C. 1. 1	2440	Covington Community	11	and .	4680	Lake Station Community				
1125	Clay Community Schools	2455	Southeast Fountain	Howa		4690	Gary Community				
2960	M.S.D. Shakamak			3460	Taylor Community	4700	Griffith Public				
O II		Frank		3470	Northwestern	4710	Hammond City				
Clinto		2475	Franklin Co. Community	3480	Eastern Howard Comm.	4720	School Town of Highland				
1150	Clinton Central	6895	Batesville Community	3490	Western	4730	School City of Hobart				
1160	Clinton Prairie	7950	Union County	3500	Kokomo-Center Township	4740	School Town of Munster				
1170	Frankfort Community				Consolidated	4760	Whiting City				
1180	Rossville Consolidated	Fultor			_						
_		2640	Union Township	Huntii		LaPor					
Crawl		2645	Rochester Community	3625	Huntington Co. Comm.	4770	Cass Township				
1300	Crawford Co. Community	2650	Caston			4790	Dewey Township				
		4445	Tippecanoe Valley	Jacks		4805	New Prairie United				
Davie		5455	Culver Community	3640	Medora Community	4860	M.S.D. New Durham				
1315	Barr-Reeve Community			3675	Seymour Community	4880	Prairie Township				
1275	North Daviess County	Gibso		3695	Brownstown Central Comm.	4925	Michigan City Area				
1375		2525	E . C''	2510	Coathanavilla Camanavaites	4040	4940 South Central Community				
1405	Washington Community	2725	East Gibson	3710	Crothersville Community		•				
	Washington Community	2725 2735 2765	North Gibson South Gibson	3/10	Cromersvine Community	4940 4945 7150	LaPorte Community John Glenn				

Indiana School Districts Contd...

County District Number and Name		Noble	C - INII C - :	Ripley		Vermillion						
District Number and Name		6055	Central Noble Community	6865	South Ripley Community	8010	North Vermillion Comm.					
		- 6060	East Noble	6895	Batesville Community	8020	South Vermillion Comm.					
_		6065	West Noble	6900	Jac-Cen-Del Community							
Lawre		4535	Lakeland	6910	Milan Community	Vigo						
5075	North Lawrence Comm.	8625	Smith-Green	1560	Sunman-Dearborn Comm.	8030	Vigo County					
5085 Mitchell Community		Ohio		Duch		\A/aha	- L					
Madis	on	Ohio 6080	Rising Sun-Ohio County	Rush 6995	Buch County	Waba 8045	Manchester Community					
5245	Frankton-Lapel Comm.	0080	Community	3455	Rush County Charles A. Beard Memorial	8050	M.S.D. Wabash County					
			Community	3433	Charles A. Beard Memoriai	8060	Wabash City					
5255 South Madison Comm.5265 Alexandria Community		Orang	9	St. Jos	eanh	8000	wabasii City					
5275 Anderson Community		6145	Orleans Community	7150	John Glenn	Warren						
		6155	Paoli Community	7175	Penn-Harris-Madison	8115	M.S.D. of Warren County					
5280 Elwood Community 2825 Madison-Grant United		6160	Springs Valley Comm.	7200	Mishawaka City	0395	Benton Community					
2023	Wadison Grant Cinted	0100	Springs vancy Comm.	7205	South Bend Community	2440	Covington Community					
Mario	n	Owen		7215	Union-North United	2440	Covingion Community					
5300	M.S.D. Decatur Township	6195	Spencer-Owen Comm.	4805	New Prairie United	Warri	ck					
5310	Franklin Township Comm.	6750	Cloverdale Community	4003	New France Cinced	8130	Warrick County					
5330	M.S.D. Lawrence Township	0750	Cloverdate Community	Scott		0130	warrek county					
5340	M.S.D. Perry Township	Parke		7230	Scott Co. District No. 1	Wash	ington					
5350	M.S.D. Pike Township	6260	Southwest Parke Comm.	7255	Scott Co. District No. 2	8205	Salem Community					
5360	M.S.D. Warren Township	6300	Rockville Community	1233	Scott Co. District No. 2	8205	East Washington					
5370	M.S.D. Washington	6310	Turkey Run Community	Shelby	•	8220	West Washington					
3370	Township	1125	Clay Community Schools	7285	Shelby Eastern	6220	west washington					
5375	M.S.D. Wayne Township	1123	Clay Community Schools	7350	Northwestern Consolidated	Wayn	۵					
5380	Beech Grove	Perry		7360	Southwestern Consolidated	8305	Nettle Creek					
5385	Indianapolis Public	6325	Perry Central Community	7365	Shelbyville Central	8355	Western Wayne					
5400	Speedway City	6340	Cannelton City	1655	Decatur Co. Community	8360	Centerville-Abington					
5400	Speedway City	6350	Tell City-Troy Township	1033	Decatur Co. Community	0300	Community					
Marsh	all	0330	Ten enty-110y Township	Spenc	or	8375	Northeastern Wayne					
5455	Culver Community	Pike		7385	North Spencer County	8385	Richmond Community					
5470	Argos Community	6445	Pike County	7445	South Spencer County	0303	Richmond Community					
5480	Bremen Public	0443	Tike County	7443	South Spencer County	Wells						
5485	Plymouth Community	Porter		Starke		8425	Southern Wells Comm.					
5495	Triton	6460	M.S.D. Boone Township	7495	Oregon-Davis	8435	Northern Wells Comm.					
7150	John Glenn	6470	Duneland	7515	North Judson-San Pierre	8445	M.S.D. Bluffton-Harrison					
7215	Union-North United	6510	East Porter County	7525	Knox Community	0443	M.S.D. Didition-Harrison					
7213	emon North Chica	6520	Porter Township	5455	Culver Community	White						
Martir	1	6530	Union Township	3433	Curver Community	8515	North White					
5520	Shoals Community	6550	Portage Township	Steube	en .	8525	Frontier					
5525	Loogootee Community	6560	Valparaiso Community	7605	Fremont Community	8535	Tri County					
3323	Loogootee Community	4925	Michigan City Area	7610	Hamilton Community	8565	Twin Lakes					
Miami	i	4723	Whengan City / Hea	7615	M.S.D. Steuben County	0775	Pioneer Regional Sch.					
5615	Maconaquah	Posey		1835	DeKalb County Central	0775	rioneer regional Ben.					
5620	North Miami Consolidated	6590	M.S.D. Mount Vernon	1033	United	Whitle	ov.					
5625	Oak Hill United	6600	M.S.D. North Posey Co.	4515	Prairie Heights Comm.	8625	•					
5635	Peru Community	6610	New Harmony Town and	4313	Tranic Treignts Comm.	8665	Whitley Co. Consolidated					
3033	Tera community	0010	Township	Sulliva	an	4455	Whitko Community					
Monro	ne .		Township	7645	Northeast	4433	White Community					
5705	Richland-Bean Blossom	Pulasi	ki	7715	Southwest							
	Community	6620	Eastern Pulaski Comm.	,,15								
5740	Monroe Co. Community	6630	West Central	Switze	rland							
3710	Womoe eo. Community	5455	Culver Community	7775	Switzerland County							
Monto	jomery	7515	North Judson-San Pierre	7775	5 Witzerfand County							
5835	North Montgomery Comm.			Tipped	anoe							
5845	South Montgomery Comm.	Putnai	m	7855	Lafayette							
5855	Crawfordsville Comm.	6705	South Putnam Community	7865	Tippecanoe							
		6715	North Putnam Community	7875	West Lafayette Comm.							
Morga	an	6750	Cloverdale Community	0395	Benton Community							
5900	Monroe-Gregg	6755	Greencastle Community									
5910	Eminence Consolidated		· · · · · · · · · · · · · · · · · · ·	Tipton								
5925	M.S.D. Martinsville	Rando	lph	7935	Northern Community							
5930	Mooresville Consolidated	6795	Union	.,	Schools							
4255	Nineveh-Hensley-Jackson	6805	Randolph Southern	7945	Tipton Community							
	United	6820	Monroe Central	. ,	1							
		6825	Randolph Central	Union								
Newto	on	6825 6835	Randolph Central Randolph Eastern	Union 7950	Union County							

Vanderburgh

7995 Evansville-Vanderburgh

5945 North Newton 5995 South Newton

Indiana Department of Revenue 100 North Senate Avenue Indianapolis, IN 46204-2253



Index

2 /	Where's Your Refund?
1 N	laxpayer Advocate
	TaxFax
9	Signature Section
. 10 & 11	School District Numbers
4	Sales and Use Tax Worksheet
 3	Rounding Figures
	Renter's Deduction
2	Public Hearing
	Preparation Assistance
klet & 4	Nongame and Wildlife FundBack of booklet
9	Motor Vehicle Information
3	Mailing Address
. 4&7	Line-By-Line Instructions
1 & 2	Internet Address
2	Electronic Filing
	District Offices
7	Direct Deposit
9	Deceased Taxpayers
7	Credit Card Payment Information
5	County Tax Worksheet
6	County Tax Rates
. 8 & 9	County Tax Instructions
2	Automated Information Line
9	Authorization Section
. 2 & 5	Address Changes (Moving?)

This booklet contains:

- Form IT-40EZ and Instructions
- County Tax Worksheet

Envelope for IT-40EZ

2000 IT-40EZ

Contributions to the Indiana Nongame and Endangered Wildlife Fund

brought back bald eagles and peregrine falcons to our skies and river ofters to our waters. in managing and protecting over 550 species of Indiana wildlife. Your contributions to the Fund have Donations to the Nongame and Endangered Wildlife Fund assist the Department of Natural Resources

gered Wildlife Program are funded almost exclusively by donations to the Indiana State income tax check-off. These reintroduction programs and the many other projects implemented by the Nongame and Endan-

If you would like to make a donation to the Fund, you may donate all or a portion of your tax refund on Line 12 of the IT-40EZ. You can also complete the form below and mail it and your check or money order made payable to the Fund to:

Department of Natural Resources, Division of Fish and Wildlife, W-273 Indiana Government Center South, 402 West Washington, Indianapolis, IN 46204.

I (We) wish to donate \$	to the Indiana Non	to the Indiana Nongame and Endangered Wildlife
Name(s)		
Address		
City	State	Zip Code

IT-40EZ 2000

Indiana Income Tax Return for Full-Year Indiana Resident Filers With No Dependents

D	A 1	40	0004
Due	April	16,	2001

60~	V +	Revis	sed 8/00									Due	April	16, 20	001								
А	Your Social Security No		r	\Box [] ,			Socia Numbe											
Yo	our first name)				П	Initia	I	Last	t name	Э												\dashv
D I f	filing a joint r	eturn	. spouse's	first n	ame	\dashv	E Initia	F	Last	t name													\dashv
G							Н	ı															
Pr J	esent addres	s (nu	umber and	street	or rura	l route	e)(If yo	ou ha	ave a	P.O.	box, s	ee pa	ge 3)						Distric er (see		0)		
Ci	ty									S	State	Zip (Code +	- 4			Fo	oreign	Countr	y (if ap	plicable)		
K In	diana	Enter the 2-digit county code numbers (found on page 6 in the instruction booklet)																					
	ounty	for	the count	y whe	•		d and ayer		rked	on Ja	anuar	ry 1, 2	000.	S	pous	22					d all er ar (see		
in	formation		unty where		C	ounty	where				ınty wl	here [5	unty w				ions o		•		
		you	ı lived			ow wo		_		,	lived	L		,	work			」 ├		Dollars	i	⊢ Ce	ents
	ederal	4			Read							•						1		ı		iГ	$\prod^{'}$
)A 	اق diana	1	Enter yo			•	Ū								·	ine 4 .		113		- -		╝╸┖─ ╸┌─	_
1	eductions	2	Deduction Workshop															2		<u> ,L</u>		<u>].</u>	Ш
		3	Subtract	t line	2 from	line	1 and	d ent	ter to	otal.	If less	s than	zero,	leave	blan	k)	▶ 3].[
	diana cemptions	4	Enter \$1	,000	if filing	g a si	ngle	retur	rn Ol	R \$2,	000 if	f filing	a joir	nt retu	rn			4		ľ		0	0
		5	Indiana zero, lea															5		, ,C			
•		6		•	_						ly line 5 by 3.4% (.034) and							6		ı,C].[
Lines 1 and 15 u l		7	County i															7		ļĻ].[_	
ines In	diana	8	Use tax	due	on out	-of-st	ate p	urch	ases	s (see	instr	ruction	ns on	page 4	4)			8		<u> ,L</u>		<u> </u>	Щ
_	xes due	9	Total ta	x: Ad	ld lines	6, 7	and	8 an	ıd en	nter to	tal							9		ĻL]	Ш
		10	From W	'-2's:	all Ind	liana	State	Tax	c with	hheld		10	a			<u> </u>	Ш						
ام در الم	diana edits		Total Cr	edits	all Ind									<u></u>		┛。┖	<u></u> ,	▶ 10		I,C].[
Attach Re	diana edits diana efund	11	If line 10 overpay															11		ļ,C			
		12	Amount Endang	from ered	line 11 Wildlife	1 to b e Fur	e do nd	nate	ed to	the I	ndian	a Nor	ngame	and				12		ļ,Ľ].[_	
	rect posit	13	Subtract	t line	12 from	m line	e 11.	This	s is y	our r	efund	<u></u>			YOU	R RE	FUND	13		I,L			
	e page 7)	14a	Routing	Num	ber	Ļ			<u> </u>									14			If you w		
(Account								4								C	y	our refu	nd, yo	u
	r here		C Type of						cking	L			rings							mu	st comp 14a, b		ies
	Paperciip cneck or money order here	15 T	If line 9 owe. Se options.	ee pa No p	ige 7 fo aymer	or de nt is d	tails o	on ho you	ow to	o mak e less	than	ur pay \$1.00	ment	, inclu	ding o	credit	card	15		, ,].[
Г			74016.			_	n pe	ayiii	.g .Jy			. u.					.a '	m	a b = :	le - •	4h.c	4	-~
4	4A			В	ВВ						DD				Y	ou <u>m</u> ı	<u>IST</u> SI	gn tn	e pac	K OT	the re	turn	B

Indiana Deduction		Renter's Deduction	_	_		
Worksheet	U	Number of months rented during 2000	٠ لـ			
Instructions	V	Amount of rent paid \$				
Instructions begin on page 8	W	Address where rented (if different from front page)				
	X	Enter Landlord's Name and Address			Please round all entries to nearest dollar (see instruc- tions on page 3)	
		Attach additional location and landlord information if renting at m	ore	than one location.	Dollars Cents	
	1	Enter the lesser of the amount of rent paid for 2000 OR \$	2 0	00 1		
Total Indiana	2	Enter the amount from line 7 of the unemployment compe				
Deductions	3	Total deductions: Add lines 1 and 2. Carry this total to pa	ge	1, line 2 3	اللماراللماراللماراللماراللماراللماراللماراللماراللماراللمارا	
Motor Ve Authorization Under penalty and correct. I due under this to furnish my lis properly de GG I authorization Your Signature	ehicle on of position in position e the	Department to discuss my return with my tax preparer Date	le p s my oun	ayable to us jointly and e y authorization to the Ind it type, and social securit	each of us is liable for all taxes liana Department of Revenue y number to insure my refund e Number	
Spouse's Sig	gnati		L I ac	address to reach you		
(2004)						
Paid Prep	are	r's Information:				
-		and Address		Preparer's:		
Name M M Address N N City				Federal I.D. Num Social Security Number		
State		Zip Code + 4		Preparer's Signature	Date	
PP	Q	Q				

Keep a copy of your completed return and attachments for your records.

Mail to: Indiana Department of Revenue, P.O. Box 40, Indianapolis, IN 46206-0040.

IT-40EZ 2000

SF #48438 Revised 8/00

Indiana Income Tax Return for Full-Year Indiana Resident Filers With No Dependents

Duo	April	16	2001	
Due	April	10,	200 I	

		Due April 10, 2001					
Your Social A Security Nu		Spouse's Social Security Number					
Your first name		Initial Last name					
D		E F					
If filing a joint re	eturn,	spouse's first name Initial Last name					
G		н Г					
Present addres	s (nu		School District Number (see pg. 10)				
J City		N	oreign Country (if applicable)				
K		L M O	oroigir oodinii) (ii appiioabio)				
Indiana		er the 2-digit county code numbers (found on page 6 in the instruction booklet)					
county	onty for the county where you lived and worked on January 1, 2000.						
information	P	Inty where County where County where County where	nearest dollar (see instruc- tions on page 3)				
		lived you worked you lived you worked	Dellara Canta				
Federal		Note: Read the instructions before completing this form.	Dollars Cents				
AGI	1	Enter your federal adjusted gross income from federal Form 1040EZ, line 4	1				
Indiana	2	Deductions: Enter the amount from line 3 of the Indiana Deduction					
deductions	_	Worksheet on the back of this form	2				
	3	Subtract line 2 from line 1 and enter total. If less than zero, leave blank	3				
Indiana	4		4 000				
exemptions	4	Enter \$1,000 if filing a single return OR \$2,000 if filing a joint return	- LJ,L-1-1-0-0-0-0-0-0-0-0-0-0-0-0-0-0-0-0-0-				
	5	Indiana taxable income: subtract line 4 from line 3 and enter total. If less than zero, leave blank	5				
	_	, , , , , , , , , , , , , , , , , , ,	,,				
	6	State adjusted gross income tax: multiply line 5 by 3.4% (.034) and enter total	6				
	7	County income toy, enter any emount(a) figured on the County Toy					
	7	County income tax: enter any amount(s) figured on the County Tax Worksheet, Section 1 line 4 plus, if applicable, Section 2 line 6	7				
	8	Use tax due on out-of-state purchases (see instructions on page 4)	8 1 1 1				
Indiana	-	· · · · · · · · · · · · · · · · · · ·					
taxes due	9	Total tax: Add lines 6, 7 and 8 and enter total	9				
	10	From W-2's: all Indiana State Tax withheld 10a					
Indiana		all Indiana County Tax withheld 10b					
credits		Total Credits: Add lines 10a plus 10b and enter total here	10				
Indiana Refund	11	If line 10 is larger than line 9, subtract line 9 from line 10. This is an	11				
Retuild		overpayment. (If line 9 is larger than line 10, skip to line 15.)	'' L.J,L.,				
	12	Amount from line 11 to be donated to the Indiana Nongame and Endangered Wildlife Fund	12				
Direct		· ·					
deposit	13	Subtract line 12 from line 11. This is your refund	13				
(See page 7)	14a	Routing Number	14 If you want to DIRECT DEPOSIT				
	b	Account Number	your refund, you				
Paperclip check or money order here	С	Type of Account Checking Savings	must complete lines 14a, b, & c.				
p che rder	15	If line 9 is larger than line 10, subtract line 10 from line 9. This is the amount you					
ercli ney o		owe. See page 7 for details on how to make your payment, including credit card options. No payment is due if you owe less than \$1.00 AMOUNT YOU OW	E 15				
Рар moi	Т	Note: Check box if paying by credit card.					
AA		BB DD You must si	gn the back of the return 🕼				

Worksheet V Amount of rent paid \$ Instructions begin on page 8 W Address where rented (if different from front page)	
Instructions begin on W Address where rented (if different from front page)	
begin on W Address where rented (if different from front page)	
X Enter Landlord's Name and Address Please round all entrie nearest dollar (see in tions on page 3)	
Attach additional location and landlord information if renting at more than one location.	Cents
1 Enter the lesser of the amount of rent paid for 2000 OR \$2,000	
Total 2 Enter the amount from line 7 of the unemployment compensation worksheet 2	
Indiana Deductions 3 Total deductions: Add lines 1 and 2. Carry this total to page 1, line 2	
Additional Information Y • Enter the number of motor vehicles you and your spouse own or lease. Z • Are all these vehicles registered with the Indiana Bureau of Motor Vehicles? Yes No If No, attach an explanation. If any individual listed at the top of the IT-40 died during 2000, enter date of death below. Taxpayer's date of death Spouse's date of death Femiliary date of death Spouse's date of death Pemiliary date of death Pemiliar	nplete
Spouse's Signature Date	
J J E-mail address to reach you	
Paid Preparer's Information:	
Preparer's Name and Address Preparer's:	
Name M M Address N N City K Federal I.D. Number, PTIN OR Social Security Number L	
Preparer's Signature Date	

Keep a copy of your completed return and attachments for your records.

Mail to: Indiana Department of Revenue, P.O. Box 40, Indianapolis, IN 46206-0040.