Indiana Department of Revenue



Indiana Income Tax Return For Full-Year Indiana Residents with No Dependents

Forms and Instruction Booklet

Who Can File Indiana Form IT-40EZ?

If you:

✓ filed a federal Form 1040EZ,

 were a full-year Indiana Resident in 1999,

- have only Renter's Deduction and/or Unemployment Compensation Deduction,
- have only state and county tax withholding tax credits,

and

- ✓ are filing for 1999,
- ... then you can file an IT-40EZ!

If you don't meet <u>all</u> of the above requirements, you can't file this form. You'll need to file either Form IT-40 for full-year Indiana residents or Form IT-40PNR for part-year and full-year nonresidents of Indiana. See the "Need Tax Forms or Information Bulletins?" section below for different ways to get forms.

.

Need Tax Forms or Information Bulletins?

Use Your Fax Machine

Indiana TaxFax: If you have access to a fax machine that has a telephone attached to it, call our fax-on-demand system at (317) 233-2329 from that telephone. The system allows you to receive state tax forms and information bulletins through the same fax machine on your call. It is available 24 hours a day, 7 days a week. All available forms and their retrieval codes are listed in catalogs that may be ordered through the system.

Use Your Personal Computer

Visit our web site on the Internet and download forms that you need. Our address is: http://www.state.in.us/dor/

Use Your Telephone

To obtain forms by phone, call (317) 615-2581, 24 hours a day, 7 days a week. When calling the forms order request line have the following information ready: name of form or form number needed, number of copies needed, contact person's name, daytime phone number, and a complete mailing address (including city, state and zip code). Hearing impaired taxpayers may call our Telephone Device for the Deaf (TDD) Number, (317) 232-4952 to receive assistance or request information about their tax refund.

Use Your Local Library, Post Office or District Office

Tax forms may be available in your neighborhood at your local library or post office. They are also available at one of our district offices located in Bloomington, Clarksville, Columbus, Evansville, Fort Wayne, Kokomo, Lafayette, Merrillville, Muncie, South Bend and Terre Haute. These offices are open Monday - Friday between 8:15 a.m. and 4:30 p.m. Check local listings for location.

Need Help With Your Return?

Use Local Assistance

Visit any of the district offices mentioned above or take advantage of the Volunteer Income Tax Assistance (VITA) program or the Tax Counseling for the Elderly (TCE) program. These programs provide free tax return preparation help to low income, elderly and taxpayers with special needs. Volunteers will help fill out federal and state forms for those who qualify. You can find the nearest VITA/TCE location by calling the Internal Revenue Service at 1-800-829-1040. If you need assistance with your income tax return be sure to bring your W-2s, 1099s, or WH-18s and, if going to a district office, a copy of your completed federal tax return.

Use the Automated Information Line

You may call the Automated Information Line from a touch-tone telephone to access 1) status of refunds; 2) prerecorded tax topics; and 3) tax liability balances. Call (317) 233-4018 and follow the instructions. This touch-tone phone service is available beginning at 8:00 a.m. on Mondays through 10:00 p.m. on Saturdays. If you have a rotary phone, call (317) 232-2240 from 8:15 a.m. to 4:30 p.m., Monday through Friday, and a Department representative will help you.

The prerecorded tax topics include information on Collection Procedures, Business Registration Requirements and How to Register a Business, Payment Plan Procedures, Estimated Tax/IT-2210 Penalty, Use Tax Information, County Tax, and 1999 Tax Highlights.

To receive information on the daily balance due of a tax liability you will need a copy of your tax notice because you will need to enter the tax identification number or social security number shown on the notice.

Call Us

To receive help with basic tax questions, call us at (317)232-2240 Monday - Friday between the hours of 8:15 a.m. to 4:30 p.m.

Internet

If you need help deciding which form to file, or to get information bulletins or policy directives on specific topics, visit our web site at:

http://www.state.in.us/dor/

Ready To File Your Return?

Use the Electronic Filing Program

More than 442,000 Indiana taxpayers took advantage of the 1999 Electronic Filing Program to file their state and federal individual income tax returns electronically.



This program provides Indiana taxpayers the popportunity to file their federal and state tax returns electronically and receive their Indiana refund in about half the time it takes to process paper...even

less if you use **direct deposit**, which deposits your refund directly into your bank account. Even if there is an amount due on either return, Indiana taxpayers can still file electronically and feel comfortable knowing the returns were received by the IRS and the Indiana Department of Revenue.

Contact your tax preparer to see if they provide this service. Or, if you complete your own return, many preparers, banks, and credit unions throughout Indiana will transmit your return electronically for you.

Where's Your Refund?

The Automated Information Line allows you to check on the status of your refund. *Important:* You will need a copy of your completed tax return because you will need to know the first social security number shown on your return and the exact amount of your refund in whole dollars.

When you call (317) 233-4018 you will receive the latest information available on the status of your refund. This touchtone phone service is available beginning at 8 a.m. Monday through 10 p.m. Saturday. *Please wait approximately 12 weeks from the date you filed your return before calling to check on the status of your refund.* If you have a rotary phone, you may call (317) 232-2240 from 8:15 a.m. to 4:30 p.m., Monday through Friday, and a Department representative will help you.

If you move to a new address after you file your tax return and do not have a forwarding address on file with the post office, the Department needs to know where to send your refund check and a tax booklet for next year. You can tell us your new address by calling the Department at (317) 232-2240, visiting a district office near you, or writing to us at: Indiana Department of Revenue, IGCN Room N105, 100 N. Senate Ave., Indpls, IN 46204.

Unresolved Problems?

Use the Taxpayer Advocate

As prescribed by the Taxpayer Bill of Rights, the Department of Revenue has an appointed Taxpayer Advocate whose purpose is to facilitate the resolution of taxpayer complaints and problems. If you have a complex tax problem you have not been able to resolve through normal channels, or a tax assessment places an undue hardship on you, you may receive assistance from the Office of the Taxpayer Advocate. Submit supporting information and documents to: Indiana Department of Revenue, Office of the Taxpayer Advocate, P.O. Box 6155, Indianapolis, IN 46206-6155.

Public Hearing Mark June 20, 2000 on your calendar now!

In accordance with the Indiana Taxpayer Bill of Rights, the Department will conduct an annual public hearing on Tuesday, June 20, 2000. Please come and share your ideas on how the Department of Revenue can better administer Indiana tax laws. The hearing will be held at 9:00 a.m. in Rooms 1 & 2 of the Conference Center, Indiana Government Center South, 402 West Washington Street, Indianapolis, Indiana. If you can't attend, please submit your concerns in writing to: Indiana Department of Revenue, Commissioner's Office, 100 North Senate Avenue, Indianapolis, Indiana 46204.


Before You Begin

Important: Complete your federal tax return first. Please use ink.

Name, Address and Social Security Number

Please print your name and current address neatly in ink.

Remember your Sales and Use Tax Obligations. See instructions on page 4.



Filling in the Boxes

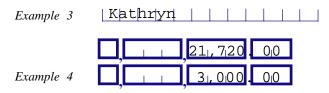
If you are handwriting letters and numbers in the boxes, please print your letters and numbers neatly. Make sure there is only one letter or number in each box.



If a line does not apply to you, leave it blank. **Do not** use dashes or other symbols to indicate that you have no entry for that line.

Using a Typewriter

If you wish to use a typewriter to complete this form, you must make entries in the appropriate areas on the form but may type over the individual boxes in that area. Please note the total number of boxes in each field as our processing system will recognize that many characters for each field.



Please round off your amounts to the nearest dollar. To do this, drop amounts of less than 50¢.

• Example: \$432.49 rounds down to \$432.00.

Increase amounts of 50¢ or more to the next higher dollar.

• Example: \$432.50 rounds up to \$433.00.

Foreign Addresses

The US Post Office requires the full foreign country name to appear in all addresses. Standard two-character abbreviations for provinces and territories should be entered in the "State" area on the tax return.

Refund Check Address

Your refund check will be issued in the name(s), address and social security number(s) shown on the front of your tax return. Correct and legible information is important. Any wrong information will cause problems and delay your refund.

School District Number

Enter the 4-digit school district number for where the primary taxpayer lived on January 1, 1999. Primary taxpayer is the first name listed at the top of the tax return.

The list of school district numbers can be found on pages 10 and 11. Note: If the primary taxpayer did not live in Indiana on January 1, 1999, enter the code number "9999". If the school district is not entered, the processing of your return will be delayed.

County Information

Enter the 2-digit code numbers for the county(s) where you and your spouse, if married, lived and worked on January 1, 1999. You can find these code numbers on the chart on page 6.

See the instructions on page 8 for more information, including the definitions of the county where you live and work.

Discover® Card Payment



Attach your Discover® Card Payment Coupon in the upper left-hand corner. See instructions beginning on page 8.

Attaching W-2s and Enclosing Checks and Forms

Staple your W-2s, 1099s or WH-18s to the form in the space to the left of lines 1 through 15 on the front of form IT-40EZ. To help us process your form please make sure these attachments don't cover the county box information above line 1 or the boxes at the bottom of the form under line 15. **Do not** staple your check or money order to the form as this will delay processing your return. Just enclose them in the same envelope with your return.

Mail your completed return to:



Indiana Department of Revenue P.O. Box 6140 Indianapolis, IN 46206-6140

Line-By-Line Instructions

Important: Complete Your Federal 1040EZ First.

Line 1

Enter your federal adjusted gross income from federal Form $1040\mathrm{EZ}$, line 4.

Line 2

Enter the amount from line 3 of the Indiana Deduction Worksheet from the back of Form IT-40EZ.

Line-by-Line Instructions cont'd...

Line 3

Subtract any line 2 deduction(s) from the amount on line 1. If the answer is less than zero, leave the line blank.

Line 4

Exemptions: Enter \$1,000 if filing a single return and \$2,000 if filing a joint return. *Note*: You are always eligible to claim a full \$1,000 personal exemption on your Indiana IT-40EZ (even if your parents or someone else can also claim you on their return).

Line 5

Subtract the line 4 exemptions from the amount on line 3 and enter the result here. If the answer is less than zero, leave the line blank.

Line 6

Multiply the amount on line 5 by .034 (3.4%) and enter the result here.

Line 7

Complete the County Tax Worksheet on page 7. Add the amounts on the worksheet from Section 1, line 4 and Section 2, line 6 and enter the total here.

Line 8 - Use Tax Due on Out-of-State Purchases

If, while a resident of Indiana, you made purchases outside Indiana by mail order, through radio or television advertising, over the Internet or directly from an out-of-state company, those purchases may be subject to Indiana sales and use tax if sales tax was not paid at the time of purchase. This tax, called "use" tax, is figured at 5%.

When you make purchases from a company in Indiana, that company is responsible for collecting the Indiana sales tax from you. When you make purchases from an out-of-state company, YOU are responsible for making sure the use tax is paid. Either the out-of-state company collects the tax from you or you must pay the tax directly to the State of Indiana.

Note: Do not include the following items on the worksheet: automobiles, watercraft, aircraft and trailers. A credit for taxes previously paid is not allowed for these items required to be titled, registered or licensed in Indiana. For more information regarding use tax call (317) 233-4015.

To figure your tax you should complete the worksheet below. If you did pay sales tax to the state where the item was originally purchased you are allowed a credit against your Indiana use tax for an amount up to 5% (.05).

Line 9

Add lines 6, 7 and 8 and enter the total here.

Line 10

Add the Indiana state income tax withholding, which is usually found in box 18 of your W-2 forms, and enter the total in box 10a on this line. Next, add the Indiana county income tax withholding, which is usually found in box 21 of your W-2 forms, and enter this total in box 10b on this line. Add the amounts in both boxes and enter the total on line 10.

Line 11

If line 10 is larger than line 9 you have an overpayment. Subtract line 9 from line 10 and enter the total here.

Line 12 - Contribution To Indiana Nongame And Endangered Wildlife Fund



The Nongame and Endangered Wildlife Fund gives you an opportunity to contribute to the conservation of wildlife that is endangered or not hunted, such as bald eagles, river otters, spotted turtles and songbirds. If you

wish to contribute any part of your overpayment from Form IT-40EZ, line 11, just enter the amount of your donation on line 12. Your donation must be at least \$1.00.

If you do not have a refund, but want to support the Nongame and Endangered Wildlife Program, *do not change your tax return*. You can make a contribution to the Nongame and Wildlife Fund by completing the coupon on the back of this booklet.

Line 13

Subtract any line 12 contribution from the overpayment on line 11. This is your refund.

Line 14 - Direct Deposit

If you want your refund directed into your bank account, complete lines 14a, b and c.

a) The routing number is 9 (nine) digits, with the first two digits of the number beginning with 01 through 12 or 21 through 32. Do not use a deposit slip to verify the number

Continued on page 7

Sales/Use Tax Worksheet						
List all purchases of property from out-of-state sources.						
Description of Personal Property Purchased		Purchase Price of Property				
1. Total purchase price of property subject to the sales/use tax		1				
2. Sales/use tax: Multiply Line 1 by .05 (5%)	2					
3. Sales tax previously paid on the above items (up to 5% per item)		3				
4. Total amount due: Subtract Line 3 from Line 2. Carry to Form IT-40EZ,	Line 8	4				

County Tax Worksheet for IT-40EZ filers

See instructions on page 8

Important: If the county(s) where you and/or your spouse lived and worked on January 1, 1999, is listed on the chart on page 6 with a **rate** by its name, complete this worksheet. If the county where you both lived <u>and</u> worked has **NA** by its name, don't complete this worksheet. You won't owe a county tax. See the instructions on page 8 for more information.

	ection 1: Complete if, on January 1, 1999, you and/or yo had adopted a county income tax (it has a rat			
	our county of residence as of January 1, 1999. nter 2-digit* county code number.		Duse's county of residen 99. Enter 2-digit* county co	
	*See the County Tax Chart on the back of this wo	rksh	eet to find your 2-digit coun	ty code number.
1.	Enter from line 5 of IT-40EZ your share of the income amount. Note: If both you and your spouse lived in the same county		Column A - Yours	Column B - Spouse's
	on January 1, figure your tax by entering the line 5 amount from Form IT-40EZ on line 1A only (you won't have to	1A] [1B]
2.	complete Column B)	2A	•	2B
3.	the county code number shown above	ЗА		3B
4.	Add lines 3A and 3B. Enter here and on Form IT-40EZ, line 7			4
S				
	adopted a county income tax, but you and/or you adopted a county income tax. Note: If you do not owe a county tax.	you idn'	ur spouse <i>worked</i> in an t live <i>or</i> work in a coun	Indiana county that <i>had</i> ty that has a tax, you will
Y.	adopted a county income tax, but you and/ or adopted a county income tax. Note: If you d	you idn' Spo Jan nun	ouse's county of principal purp 1, 1999. Enter 2-digner.	Indiana county that had ty that has a tax, you will al employment as of pit* county code
Y Ja ni	adopted a county income tax, but you and/ or adopted a county income tax. Note: If you do not owe a county tax. our county of principal employment as of anuary 1, 1999. Enter 2-digit* county code umber. *See the County Tax Chart on page 6 to the Enter your wage, salaries, tips and/or commission income from	you idn' Spo Jan nun find	ouse's county of principal purp 1, 1999. Enter 2-digner.	Indiana county that had ty that has a tax, you will al employment as of pit* county code
Y Ja ni	adopted a county income tax, but you and/ or adopted a county income tax. Note: If you do not owe a county tax. our county of principal employment as of anuary 1, 1999. Enter 2-digit* county code umber. *See the County Tax Chart on page 6 to the county our principal employment for the year. This income will be	you idn' Spo Jan nun find	ouse's county of principal	Indiana county that had ty that has a tax, you will al employment as of jit* county code mber.
Y Ja ni	adopted a county income tax, but you and/ or adopted a county income tax. Note: If you dinot owe a county tax. our county of principal employment as of anuary 1, 1999. Enter 2-digit* county code umber. *See the County Tax Chart on page 6 to the county our principal employment for the year. This income will be	Spe Jan nun find	ouse's county of principal	Indiana county that had ty that has a tax, you will al employment as of jit* county code mber. Column B - Spouse's
1. 2. 3.	adopted a county income tax, but you and/ or adopted a county income tax. Note: If you do not owe a county tax. our county of principal employment as of anuary 1, 1999. Enter 2-digit* county code umber. *See the County Tax Chart on page 6 to the second of the second	Specified 1	ur spouse worked in an t live or work in a count live or work in a count of principal duary 1, 1999. Enter 2-dignostr. your 2-digit county code nur Column A - Yours	Indiana county that had ty that has a tax, you will al employment as of jit* county code mber. Column B - Spouse's
Y Jan 1.	adopted a county income tax, but you and/ or adopted a county income tax. Note: If you do not owe a county tax. our county of principal employment as of anuary 1, 1999. Enter 2-digit* county code umber. *See the County Tax Chart on page 6 to the included on Form IT-40EZ, line 1. See instructions on page 8 Exemption Line 1 minus line 2 Enter the nonresident rate from the county tax rate chart on page 4 for the county number shown under the Section 2	Sport Jan nunning Jan nunning Jan nunning Jan nunning Jan nunning Jan nunning Jan 14 2A	ur spouse worked in an t live or work in a count live or work in a count of principal duary 1, 1999. Enter 2-dignostr. your 2-digit county code nur Column A - Yours	Indiana county that had ty that has a tax, you will al employment as of pit* county code Column B - Spouse's 1B 2B 1,000
1. 2. 3.	adopted a county income tax, but you and/ or adopted a county income tax. Note: If you do not owe a county tax. our county of principal employment as of anuary 1, 1999. Enter 2-digit* county code umber. *See the County Tax Chart on page 6 to the second of the second	Spo Jan nun find 1	ur spouse worked in an t live or work in a count live or work in a count of principal duary 1, 1999. Enter 2-dignostr. your 2-digit county code nur Column A - Yours	Indiana county that had ty that has a tax, you will al employment as of pit* county code Column B - Spouse's 1B 2B 1,000

Rev. 9/99

1999 Indiana County Income Tax Rates and County Codes

*These rates have changed from last year's chart.

County	County	Resident	Nonresident
Code	Name	Rate	Rate
01	Adams	.008	.0035
02	Allen	.01*	.0055*
03	Bartholomew	.01	.0025
04	Benton	.0125	.0023
05		.0125	
	Blackford		.005
06	Boone	.01	.0025
07	Brown	.0125	.005
08	Carroll	.011	.0035
09	Cass	.0125	.005
10	Clark	NA 3.4	NA 0005
11	Clay	.01	.0025
12	Clinton	.0125	.005
13	Crawford	.01	.005
14	Daviess	.01	.0025
15	Dearborn	.006	.0015
16	Decatur	.0125	.005
17	DeKalb	.0125	.005
18	Delaware	.008	.0035
19	Dubois	.01	.0055
20	Elkhart	.0125	.005
21	Fayette	.01	.0025
22	Floyd	.003	.003
23	Fountain	.01	.0025
24	Franklin	.0125	.005
25	Fulton	.01175	.00425
26	Gibson	.005	.005
27	Grant	.01	.0025
28	Greene	.01	.0025
29	Hamilton	.01	.0025
30	Hancock	.01075*	.00325*
31	Harrison	.01	.005
32	Hendricks	.0125	.005
33	Henry	.01	.0025
34	Howard	.009	.00375
35	Huntington	.01	.0025
36	Jackson	.0135*	.005*
37	Jasper	.01	.0025
38	Jay	.0125	.005
39	Jefferson	NA	NA
40	Jennings	.0125	.005
41	Johnson	.01	.0025
42	Knox	.0025*	.0025*
43	Kosciusko	.006	.0015
44	LaGrange	.0125	.005
45	Lake	NA	NA
46	LaPorte	.0095	.007
47	Lawrence	.01	.0025
48	Madison	.0085*	.002125*
49	Marion	.007	.002123
50	Marshall	.01	.0025
51	Martin	.01	.0023
	Marull	.01	.00-7


County	County	Resident	Nonresident
Code	Name	Rate	Rate
<u>5005</u> 52	Miami	.0085	.004
53	Monroe	.01	.0025
54	Montgomery	.01	.0025
55	Morgan	.01	.0025
56	Newton	.01	.0025
57	Noble	.01	.0025
58	Ohio	.01	.0025
59	Orange	.0125	.005
60	Owen	.0125*	.005*
61	Parke	.0125	.005
62	Perry	.01	.00625
63	Pike	.004	.004
64	Porter	NA	NA
65	Posey	NA	NA
66	Pulaski	.0155*	.005
67	Putnam	.0125	.005
68	Randolph	.0125	.005
69	Ripley	.0125	.005
70	Rush	.0125	.005
71	St. Joseph	.0055*	.002875*
72	Scott	.01	.0025
73	Shelby	.0125	.005
74	Spencer	.005	.005
75	Starke	.006*	.0035*
76	Steuben	.01	.0025
77	Sullivan	NA	NA
78	Switzerland	.0085*	.002125*
79	Tippecanoe	.01*	.0055*
80	Tipton	.0125	.005
81	Union	.0125	.005
82	Vanderburgh	.01	.0025
83	Vermillion	.001	.001
84	Vigo	NA	NA
85	Wabash	.0125	.005
86	Warren	.0125	.005
87	Warrick	.0035	.0035
88	Washington	.0125	.005
89	Wayne	.0125	.005
90	Wells	.0125	.005
91	White	.0125	.005
92	Whitley	.012	.0045

00	All Other States						
except the following:							
94	Illinois						
95	Kentucky						
96	Michigan						
97	Ohio						
98	Pennsylvania						
99	Wisconsin						

Line-by-Line Instructions cont'd...

because it may have internal codes as part of the actual routing number. The sample check below has the routing number identified.

- b) The account number can be up to 17 digits. Omit any hyphens, accents and special symbols. Enter the number from left to right and leave any unused boxes blank. The account number is identified on the sample check below.
- c) Check the appropriate box for the type of account you are making your deposit to: either a checking account or savings account.



Note: The routing and account numbers may appear in different places on your checks.

Line 15

If line 9 is larger than line 10 you have an amount due. Subtract line 10 from line 9 and enter the total here. This is the amount you owe. Make your check or money order payable to: Indiana Department of Revenue. No payment is due if you owe less than \$1.00.

Note: You may owe penalty and interest if you file past the April 17, 2000 due date. Also, if you owe more than \$400, a penalty for the underpayment of estimated tax may be due. We will bill you if any of these penalties or interest are due. You also have the option to file the Form IT-40 and pay any penalties and interest due with that filing. See the "Need Tax Forms ...?" section on page 1 for options on how to get this form.

To pay any amount owed with your Discover® Card credit card, see instructions on page 8 and use the Discover® Card Payment Coupon on page 9.

Indiana Deduction Worksheet Instructions Located on Back of Form IT-40EZ

Line 1 - Renter's Deduction

You may be able to take the renter's deduction if:

- a) you paid rent on your principal place of residence, and
- b) the place you rented was subject to Indiana property tax.

Your "principal place of residence" is the place where you have your true, fixed, permanent home and where you intend to return after being absent.

- If you rented a mobile home or paid rent on a lot for your mobile home, you may claim the renter's deduction if the above requirements are met.
- Rent paid for summer or vacation homes is not deductible.

You cannot claim the renter's deduction if the rental property was exempt from Indiana property tax. Examples of this type of property are:

- a) government owned housing, including Section 8 housing;
- b) property owned by a nonprofit organization;
- c) student housing;
- d) property owned by a cooperative association; or
- e) property located outside of Indiana.

The renter's deduction is the actual amount of rent paid or **\$2,000**, whichever is *less*. You must complete all the information on the worksheet. If you moved during the year or had more than one landlord, you must list the same information for each place that you rented. Attach additional sheets if necessary.

Important: You must maintain copies of your rental receipts, landlord identifying information, and lease agreements as the Department can require you to provide this information.

Line 2 - Nontaxable Portion of Unemployment Compensation

If you reported unemployment compensation on line 3 of your federal income tax return, Form 1040EZ, then this amount is also included on line 1 of Form IT-40EZ. Indiana may tax a different amount of income than is taxed on your federal return. Complete the worksheet below to determine the amount of your deduction.

Unemployment Compensation Worksheet Note: If you were married but filing separately, and you lived with your spouse at any time during 1999, enter -0- on line 3 of the worksheet. However, if you were married but filing separately, and lived apart from your spouse the entire year, enter \$12,000 on Line 3. You'll need your federal Form 1040EZ to complete lines 1 and 2 below. 1. Enter the unemployment compensation from your federal Form 1040EZ, line 3 1 2. Enter the amount from your federal Form 1040EZ, line 4 2 3. Enter \$12,000 if single, or \$18,000 if married filing a joint return 3 4. Subtract Line 3 from Line 2. If zero or less, enter -0- 4 5. Enter one-half (1/2) of the amount on Line 4 5 6. Taxable unemployment compensation for Indiana purposes: enter the amount from either line 1 or line 5, whichever is smaller 6 7. Subtract line 6 from line 1. Carry this amount to the back of Form IT-40EZ. Enter it on line 2 of the Indiana Deduction Worksheet 7

County Tax Worksheet Instructions

If, on January 1, 1999, you and/or your spouse lived or worked in an Indiana county that had a county tax, then you must complete this worksheet. The counties having a tax are listed on page 6 with their tax rates. *Note: If the county on the chart has the initials "NA" in the rate columns, it doesn't have a county tax.* Its name is listed there so you can find the 2-digit code number for your county for the top of the IT-40EZ. Also, code number "00" is to be used by Indiana residents who worked out-of-state unless they live in the states listed on the bottom of the chart on page 6.

County of Residence

Your county of residence is the county where you maintained your home on January 1, 1999. If you had more than one home in Indiana on this date, then your county of residence as of January 1, 1999 was:

- a) where you were registered to vote. If this did not apply, then your county of residence was:
- b) where your personal automobile was registered. If this did not apply, then your county of residence was:
- where you spent the majority of your time in Indiana during 1999.

If you moved to another Indiana county after January 1, 1999, your county of residence for tax purposes will not change until next year.

- If, on January 1, 1999, you lived in a county that has a tax, then you will owe county tax on all of your Indiana adjusted gross income.
- If, on January 1, 1999, you lived in a county that has no tax, then county tax will be figured on your income from your principal employment if the county where you worked on January 1, 1999 has a tax.

Special Note to Married Taxpayers Filing a Joint Return

- If you lived in different counties on January 1, 1999, both of you need to figure your county tax separately on Section 1.
- If both of you lived in a county on January 1, 1999 that had no tax but worked in a county that did have a tax, you must figure your tax separately on Section 2.

Section 1 Instructions Line 1

- If you are filing a single return, enter on line 1A the amount from Form IT-40EZ, line 5.
- If you are filing a joint return and you *both* lived in the same county that has a tax on January 1, 1999, enter on line 1A the amount from Form IT-40EZ, line 5. Leave Column B blank.
- If you are filing a joint return and you lived in different counties on January 1, 1999, then enter your share of the income on line 5 of the IT-40EZ. See how to do this in Example 4 in the next column.

Make sure you keep a complete copy of your return.

Example 4: On January 1, 1999, Jim and Rita lived in different counties. Their share of the income on line 5 of their IT-40EZ is figured in the following way:

			IT-40EZ
	Jim's	Rita's	Line 5 Total
wages	\$23,000	\$21,000	\$44,000
interest	+ 40	+ 40	+ 80
renter's deduction	- 750	- 750	- 1,500
exemption	<u>- 1,000</u>	<u>-1,000</u>	<u>- 2,000</u>
totals	\$21,290	\$19,290	\$40,580*

Jim will enter \$21,290 on line 1A and Rita will enter \$19,290 on line 1B. (* This is their IT-40EZ line 5 amount.)

County Where You Worked

Your county of principal employment is the county where your main place of business was located or where your main work activity was performed on January 1, 1999. If you began working in another county after January 1, 1999, the county where you worked for tax purposes will not change until next year. If you had more than one job on January 1, 1999 your principal place of employment is the job where you worked the most hours and earned the most income.

Example 1 - Jessie worked in Marion County on January 1, 1999. She quit that job and began a new one in Johnson County on February 10, 1999. She will enter the Marion County 2-digit code (49) as the county where she worked for 1999 even though she changed jobs during the year.

Principal Employment Income

You must figure your principal employment income if, on January 1, 1999, you *lived* in a county that *didn't* have a tax but *worked* in a county that *did* have a tax. You will be filling out Section 2 instead of Section 1. Your principal employment income is income you earned from your main work activity (job) for the entire year.

Example 2 - Jessie earned \$1,000 at her Marion County job from January 1 through February 2, 1999. She earned \$14,000 at her Johnson County job she began on February 10 and worked through year's end. Her principal employment income for the year subject to county tax is \$15,000.

Example 3 - Steve earned \$15,000 from his full-time job. He also earned \$2,000 from a part-time job. If you work a part-time job and a full-time job at the same time, only the income earned from the job where you worked the most hours and made the most income will be principal employment income subject to tax. Steve's principal employment income that is subject to tax is \$15,000.

Discover® Card Payment

The Amount You Owe on Form IT-40EZ, line 15, may be paid by using the Discover® Card. If you choose to use this form of payment, fill out the Discover® Card Coupon on page 9. Cut out the completed coupon and staple it to the top of Form IT-40EZ directly over the name and address area. Make sure to keep a copy of the completed coupon for your records.

Note that a handling fee based on the following chart will be charged by the Discover® Card Company on your monthly bill from them. **Do not** add this to the *Amount You Owe* when completing the credit card information.

	Discover [®] Card
Amount of Tax Due	Handling Fee
\$1.00 - \$500.00	\$4.00
\$500.01 -\$1,000.00	\$9.00
\$1,000.01 -\$2,000.00	\$16.00
\$2,000.01 -\$3,000.00	\$25.00
\$3,000.01 - and up	\$35.00

Additional Information

Deceased Individual Information

If the taxpayer and/or spouse died during 1999, and this return is being filed with their name on it, make sure to enter the month and day of death in the appropriate box located on the back of the IT-40EZ. For example, a date of death of January 9, 1999, would be entered as 01/09. **Note:** If the taxpayer and/or spouse died before or after 1999, do not enter their date of death in this box.

Motor Vehicle Information

Indiana law requires you to give certain information about all motor vehicles you owned or leased on December 31, 1999, when you file your income tax return. For purposes of this section a motor vehicle is a car, van, motorcycle or truck having a declared gross weight of 11,000 pounds or less. These vehicles are subject to the motor vehicle excise tax. Also, motor vehicles leased for more than thirty (30) days should be included in this section. A leased motor vehicle should be registered in the state where you reside. Not completing this section could cause a delay in processing your return.

Mail your completed return to:

Indiana Department of Revenue
P.O. Box 6140
Indianapolis, IN 46206-6140

Authorization Section

If someone other than you completed this tax return, you can give the Department permission to discuss your tax return with that person. Place a checkmark in the appropriate box on the back of the tax return. Also, you must enter that person's identification number in the boxes provided at the end of this section. Enter the person's social security number, federal identification number or preparer's tax identification number (PTIN) if completed by a professional preparer. If someone other than you completed this return, and you do not want the Department to discuss your return with that person, check the "No" box.

Signature Section

If this is a joint return, both you and your spouse must sign and date the tax return. Also, give us your daytime telephone number so we can call you if we have any questions about your tax return.

If a paid preparer completed this tax return for you, he/she must complete the paid preparer's signature section. The paid preparer must provide the name and address of the firm that he/she represents. Also, the preparer must sign and date the back of the tax return and provide his/her identification number (in the area below your signature). We also ask for the daytime telephone number of the preparer if you authorize us to discuss your tax return with the preparer.

Signing the decedent's tax return

If a joint return is filed by the surviving spouse, the surviving spouse should sign his/her name and after the signature write: "Taxpayer and Surviving Spouse".

If filing a return for a deceased individual, an executor or administrator appointed for the deceased's estate must file and sign the return (even if this isn't the <u>final</u> return), indicating their relationship after their signature (e.g. administrator).

If an executor or administrator has not been appointed, the person filing the return should sign and give their relationship to the deceased (e.g. "John Doe, nephew").

A Cut Along The Dotted Line	= <i>_</i>						
Discover® Card Payment C	Coupon						
Your first name and last name	Your Social Security Number						
Spouse's first name and last name (if filing a joint return)	Spouse's Social Security Number						
For Taxpayer's Information: Discover® Card Payment Authorization Discover® Card Payment Pa							
Discover® Card Number Expiration	Date						
6011	Tax Payment \$,						
	gnature of authorized Discover® Card Member						
► Staple the completed coupon to the top of Form IT-40EZ over the name and address area.							

Indiana School Districts

The list below gives the school districts within each county in Indiana. If you are unable to determine your correct school district, you should contact your county auditor for assistance. Please enter your correct number in the appropriate space on the front of your Indiana return.

Count	V	Dearb	orn	Grant		Jaspe	er
	t Number and Name	1560	Sunman-Dearborn Comm.	2815	Eastbrook Community	3785	Kankakee Valley
		1600	South Dearborn Comm.	2825	Madison-Grant United	3815	Rensselaer Central
Adam	s	1620	Lawrenceburg Comm.	2855	Mississinewa Community	6630	West Central
0015	Adams Central Comm.		5	2865	Marion Community	8535	TriCounty
0025	North Adams Community	Decat	ur	5625	Oak Hill United		•
0035	South Adams	1655	Decatur Co. Community			Jay	
		1730	Greensburg Community	Greer	ne	3945	Jay
Allen				2920	Bloomfield School District		•
0125	M.S.D. Southwest Allen Co.	DeKa	lb	2940	Eastern School District	Jeffer	son
0225	Northwest Allen County	1805	DeKalb County Eastern	2950	Linton-Stockton	3995	Madison Consolidated
0235	Fort Wayne Community		Community	2960	M.S.D. Shakamak	4000	Southwestern Jefferson
0255	East Allen County	1820	Garrett-Keyser-Butler Community	2980	White River Valley School District		Consolidated
Barth	olomew	1835	DeKalb County Central		District	Jennii	ngs
0365	Bartholomew Consolidated	1000	United	Hamil	ton	4015	Jennings County
0370	Flatrock-Hawcreek	7610	Hamilton Community	3005	Hamilton Southeastern	.012	comings county
4215	Edinburgh Community		,	3025	Hamilton Heights	Johns	son
		Delav	vare	3030	Westfield-Washington	4145	Clark-Pleasant Comm.
Bento	n	1875	Delaware Community	3055	Marion-Adams	4205	Center Grove Community
0395	Benton Community	1885	Harrison-Washington	3060	Carmel-Clay	4215	Edinburgh Community
5995	South Newton		Community	3070	Noblesville	4225	Franklin Community
8535	TriCounty	1895	Liberty-Perry Community			4245	Greenwood Community
	-	1900	Cowan Community	Hance	ock	4255	Nineveh-Hensley-Jackson
Black	ford	1910	Mt. Pleasant Township	3115	Southern Hancock Co.		United
0515	Blackford Community		Community		Community		
		1940	Daleville Community	3125	Greenfield Central Comm.	Knox	
Boone)	1970	Muncie Community	3135	Mt. Vernon Community	4315	North Knox
0615	Western Boone County			3145	Eastern Hancock County	4325	South Knox
0630	Eagle-Union Community	Duboi	is	01.0	Community	4335	Vincennes Community
0665	Lebanon Community	2040	Northeast Dubois County		2		
3055	Marion-Adams	2100	Southeast Dubois County	Harris	son	Kosci	usko
2022	Transfer Francis	2110	Southwest Dubois County	3160	Lanesville Community	4345	Wawasee Community
Brown	า	2120	Greater Jasper Consolidated	3180	North Harrison Comm.	4415	Warsaw Community
0670	Brown County	2120	Greater Pasper Consortation	3190	South Harrison Comm.	4445	Tippecanoe Valley
0070	Brown county	Elkha	rt	1300	Crawford Co. Community	4455	Whitko Community
Carro	II.	2155	Fairfield Commuity	1000	Ciamiora Con Community	2285	Wa-Nee Community
0750	Carroll Consolidated	2260	Baugo Community	Hend	ricks	5495	Triton
0755	Delphi Community	2270	Concord Community	3295	Northwest Hendricks		
1180	Rossville Consolidated	2275	Middlebury Community	3305	Brownsburg Community	LaGra	inge
8565	TwinLakes	2285	Wa-Nee Community	3315	Avon Community	4515	Prairie Heights Comm.
		2305	Elkhart Community	3325	Danville Community	4525	Westview
Cass		2315	Goshen Community	3330	Plainfield Community	4535	Lakeland
0775	Pioneer Regional	2010	Coonen Community	3335	Mill Creek Community	.555	Zanemia
0815	Southeastern	Fayet	te	0000	Time creek community	Lake	
0875	Logansport Community	2395	Fayette County	Henry	,	4580	Hanover Community
0775	Pioneer Regional Sch.	20,0	Tayone county	3405	Blue River Valley	4590	River Forest Community
2650	Caston	Floyd		3415	South Henry	4600	Merrillville
2030	Custon	2400	New Albany-Floyd	3435	Shenandoah School Corp.	4615	Lake Central
Clark		2100	County Consolidated	3445	New Castle Community	4645	Tri Creek
0940	West Clark Community		county consolidated	3455	Charles A. Beard Memorial	4650	Lake Ridge
1000	Clarksville Community	Fount	ain	6795	Union	4660	Crown Point Community
1010	Greater Clark County	2435	Attica Consolidated	8305	Nettle Creek	4670	School City of East Chicago
1010	Crouci Clair County	2440	Covington Community	3303	1.Club Crock	4680	Lake Station Community
Clay		2455	Southeast Fountain	Howa	rd	4690	Gary Community
1125	Clay Community Schools	4733	Southeast Fountain	3460	Taylor Community	4700	Griffith Public
2960	M.S.D. Shakamak	Frank	din	3470	Northwestern	4710	Hammond City
2700	WI.D.D. SHAKAHIAK	2475	Franklin Co. Community	3480	Eastern Howard Comm.	4710	School Town of Highland
Clinto	n	6895	Batesville Community	3490	Western	4720	School City of Hobart
1150	Clinton Central	7950	Union County	3500	Kokomo-Center Township	4740	School Town of Munster
1160	Clinton Prairie	1750	Office County	3300	Consolidated	4740	Whiting City
1170	Frankfort Community	Fultor	1		Consolidated	7/00	mung City
1170	Rossville Consolidated	2640	Union Township	Huntii	naton	LaPor	te.
1100	Rossvine Consultated	2645	Rochester Community	3625	Huntington Co. Comm.	4770	Cass Township
Crawf	ord	2650	Caston	3023	Tunungion Co. Comm.	4770	Dewey Township
		4445	Tippecanoe Valley	Jacks	on	4805	New Prairie United
1300	Crawford Co. Community	5455	Culver Community	3640	Medora Community	4805 4860	M.S.D. New Durham
Davie	ee	5455	Curver Community	3675		4880	
		Gibso	an .		Seymour Community		Prairie Township
1315	Barr-Reeve Community			3695 3710	Brownstown Central Comm.	4925 4940	Michigan City Area
1375 1405	North Daviess County Washington Community	2725 2735	East Gibson North Gibson	3/10	Crothersville Community		South Central Community
1403	Washington Community					4945	LaPorte Community
		2765	South Gibson			7150	John Glenn

Indiana School Districts Contd...

Count	-	Noble	Control Noble Committee	Ripley		Vermil	
Distric	t Number and Name	6055	Central Noble Community	6865	South Ripley Community	8010	North Vermillion Comm.
		- 6060 6065	East Noble West Noble	6895 6900	Batesville Community Jac-Cen-Del Community	8020	South Vermillion Comm.
Lawre	nce	4535	Lakeland	6910	Milan Community	Vigo	
5075	North Lawrence Comm.	8625	Smith-Green	1560	Sunman-Dearborn Comm.	8030	Vigo County
5085	Mitchell Community	0023	Siliui-Green	1300	Summan-Dearborn Comm.	8030	vigo County
	Trinenen Community	Ohio		Rush		Wabas	sh
Madis	on	6080	Rising Sun-Ohio County	6995	Rush County	8045	Manchester Community
5245	Frankton-Lapel Comm.		Community	3455	Charles A. Beard Memorial	8050	M.S.D. Wabash County
5255	South Madison Comm.		•			8060	Wabash City
5265	Alexandria Community	Orang	е	St. Jo	seph		•
5275	Anderson Community	6145	Orleans Community	7150	John Glenn	Warre	n
5280	Elwood Community	6155	Paoli Community	7175	Penn-Harris-Madison	8115	M.S.D. of Warren County
2825	Madison-Grant United	6160	Springs Valley Comm.	7200	Mishawaka City	0395	Benton Community
				7205	South Bend Community	2440	Covington Community
Mario		Owen		7215	Union-North United		
5300	M.S.D. Decatur Township	6195	Spencer-Owen Comm.	4805	New Prairie United	Warric	
5310	Franklin Township Comm.	6750	Cloverdale Community	_		8130	Warrick County
5330	M.S.D. Lawrence Township			Scott			
5340	M.S.D. Perry Township	Parke		7230	Scott Co. District No. 1	Washii	
5350	M.S.D. Pike Township	6260	Southwest Parke Comm.	7255	Scott Co. District No. 2	8205	Salem Community
5360	M.S.D. Warren Township	6300	Rockville Community	a		8215	East Washington
5370	M.S.D. Washington	6310	Turkey Run Community	Shelb		8220	West Washington
-27-	Township	1125	Clay Community Schools	7285	Shelby Eastern	\A/	
5375	M.S.D. Wayne Township	Dorme		7350	Northwestern Consolidated	Wayne	
5380	Beech Grove	Perry	Perry Central Community	7360	Southwestern Consolidated	8305	Nettle Creek
5385	Indianapolis Public	6325		7365 1655	Shelbyville Central	8355	Western Wayne
5400	Speedway City	6340 6350	Cannelton City Tell City-Troy Township	1033	Decatur Co. Community	8360	Centerville-Abington Community
Marsh	all	0330	Tell City-110y Township	Spend	or.	8375	Northeastern Wayne
5455	Culver Community	Pike		7385	North Spencer County	8385	Richmond Community
5470	Argos Community	6445	Pike County	7445	South Spencer County	0303	Kicimona Community
5480	Bremen Public	0443	Tike County	7443	South Spencer County	Wells	
5485	Plymouth Community	Porter		Starke	9	8425	Southern Wells Comm.
5495	Triton	6460	M.S.D. Boone Township	7495	Oregon-Davis	8435	Northern Wells Comm.
7150	John Glenn	6470	Duneland	7515	North Judson-San Pierre	8445	M.S.D. Bluffton-Harrison
7215	Union-North United	6510	East Porter County	7525	Knox Community		
		6520	Porter Township	5455	Culver Community	White	
Martir	1	6530	Union Township		•	8515	North White
5520	Shoals Community	6550	Portage Township	Steub	en	8525	Frontier
5525	Loogootee Community	6560	Valparaiso Community	7605	Fremont Community	8535	Tri County
		4925	Michigan City Area	7610	Hamilton Community	8565	Twin Lakes
Miam	İ			7615	M.S.D. Steuben County	0775	Pioneer Regional Sch.
5615	Maconaquah	Posey		1835	DeKalb County Central		
5620	North Miami Consolidated	6590	M.S.D. Mount Vernon		United	Whitle	<i>-</i>
5625	Oak Hill United	6600	M.S.D. North Posey Co.	4515	Prairie Heights Comm.	8625	Smith-Green
5635	Peru Community	6610	New Harmony Town and			8665	Whitley Co. Consolidated
			Township	Sulliv		4455	Whitko Community
Monro				7645	Northeast		
5705	Richland-Bean Blossom	Pulas		7715	Southwest		
55.40	Community	6620	Eastern Pulaski Comm.				
5740	Monroe Co. Community	6630	West Central		erland		
NA 4 -		5455	Culver Community	7775	Switzerland County		
_	jomery	7515	North Judson-San Pierre	Timme			
5835	North Montgomery Comm.	Dutno		Tippe			
5845 5855	South Montgomery Comm. Crawfordsville Comm.	Putna		7855 7865	Lafayette		
2023	Ciawioiusville Coiffill.	6705 6715	South Putnam Community North Putnam Community	7865 7875	Tippecanoe West Lafayette Comm.		
Morga	an	6750	Cloverdale Community	0395	Benton Community		
5900	Monroe-Gregg	6755	Greencastle Community	0373	Domon Community		
5910	Eminence Consolidated	0,55		Tipton			
5925	M.S.D. Martinsville	Rando	dala	7935	Northern Community		
5930	Mooresville Consolidated	6795	Union	.,,55	Schools		
4255	Nineveh-Hensley-Jackson	6805	Randolph Southern	7945	Tipton Community		
	United	6820	Monroe Central	. ,	r		
		6825	Randolph Central	Union			
Newto	on	6835	Randolph Eastern	7950	Union County		
5945	North Newton		•		•		
5995	South Newton			Vande	erburgh		
				7995	Evansville-Vanderburgh		

7995 Evansville-Vanderburgh

Indiana Department of Revenue 100 North Senate Avenue Indianapolis, IN 46204-2253



Index

Address Changes		2
Authorization Section		9
Automated Information Line		2
County Tax Instructions		8
County Tax Rates		6
County Tax Worksheet		5
Deceased Taxpayers		9
Direct Deposit		6
Discover Card Coupon		9
District Offices		1
Electronic Filing		2
Internet Address		1
Line-By-Line Instructions	3 8	4
Mailing Address		3
Motor Vehicle Information		9
Nongame and Wildlife Fund		4
Preparation Assistance		1
Public Hearing		2
Renter's Deduction		7
Rounding Figures		3
Sales and Use Tax Worksheet		4
School District Numbers	10 &	11
Signature Section		9
TaxFax		1
Taxpayer Advocate		2
Unemployment Compensation Worksheet		7
Where's Your Refund		2

This booklet contains:

- Form IT-40EZ and Instructions
- County Tax Worksheet
- Envelope for IT-40EZ

1999 IT-40EZ

Contributions to the Indiana Nongame and Endangered Wildlife Fund

Donations to the Nongame and Endangered Wildlife Fund assist the Department of Natural Resources in managing and protecting over 550 species of Indiana wildlife. Your contributions to the Fund have brought back bald eagles and peregrine falcons to our skies and river otters to our waters.

These reintroduction programs and the many other projects implemented by the Nongame and Endangered Wildlife Program are funded almost exclusively by donations to the Indiana State income tax check-off.

If you would like to make a donation to the Fund, you may donate all or a portion of your tax refund on Line 12 of the IT-40EZ. You can also complete the form below and mail it and your check or money order made payable to the Fund to:

Department of Natural Resources, Division of Fish and Wildlife, W-273 Indiana Government Center South, 402 West Washington, Indianapolis, IN 46204.

I (We) wish to donate Wildlife Fund.	to the	Indiana Nongame and Endangered	
Name(s)			
Address			
City	State	Zip Code	

вв

Indiana Income Tax Return for Full-Year ts

-4UEZ 1999	maidia moome tax notam for tan real
40LL 1000	Indiana Resident Filers With No Dependent
SF#48438	
	D A 11.47 0000

		Revise		Due April 17, 2000
	Your Social Security Number	er 🗌		pouse's Social ecurity Number
	Your First Name	Э	Initial La	st Name
	If filing a joint re	turn,	Spouse's First Name Initial La	st Name
	Present Addres	s (Nu	nber and Street or Rural Route)	School District
	City			State Zip Code + 4 Foreign Country (if applicable)
	Oity			
	Indiana county information	for t	ty where County where County where County where	s (found on page 6 in the instruction booklet) ked on January 1, 1999. Spouse County where you worked Please round all entries to nearest dollar (see instructions on page3)
	Fadanal	you	,	ons before completing this form.
	Federal AGI	1		income from federal Form 1040EZ, line 4 1
	Indiana deductions	2	Deductions: Enter the amount from Worksheet on the back of this form	m line 3 of the Indiana Deduction
	Indiana	3	Subtract line 2 from line 1 and ent	er total. If less than zero, leave blank ▶ 3
	exemptions	4	Enter \$1,000 if filing a single retur	n OR \$2,000 if filing a joint return
		5		ine 4 from line 3 and enter total. If less than
		6		multiply line 5 by 3.4% (.034) and 6
1 and 15		7	County income tax: enter any amo Worksheet, Section 1 line 4 plus,	ount(s) figured on the County Tax if applicable, Section 2 line 6
Lines	Indiana	8	Use tax due on out-of-state purch	ases (see instructions on page 4)8
etween	taxes due	9		d enter total9
Ω	L. P	10	From W-2's: all Indiana State Tax	
V-2 Fo	Indiana credits		all Indiana County 18 Total Credits: Add lines 10a plus	ax withheld 10b 10b and enter total here
Attach W-2 Forms		11		tract line 9 from line 10. This is an lan line 10, skip to line 15.)
	Indiana	12	Amount from line 11 to be donate Endangered Wildlife Fund	d to the Indiana Nongame and
	Refund	13	Subtract line 12 from line 11. This is	s your refund YOUR REFUND 13
	Direct deposit (See page 4)	b	Routing Number Account Number Type of Account Checki	If you want to DIRECT DEPOSIT your refund, you must complete lines
	Indiana amount due	15	owe. See page 7 for details on ho	tract line 10 from line 9. This is the amount you ow to make your payment. than \$1.00

DD

Indiana Deduction Worksheet Instructions begin on page 7	1	Renter's Deduction Number of months rented during 1999						
Total	2	Enter the amount from line 7 of the unemployment comper	satio	tion worksheet 2				
Indiana Deductions	3	Total deductions: Add lines 1 and 2. Carry this total to page	1, li	line 2 ▶ 3				
Enter the r Are all them Motor Vehi Authorization Under penalty complete and liable for all taplaced on this Security Admit this section wountil such time I authorize them.	er penalty of perjury, I have examined this return and all attachments and to the best of my knowledge and belief, it is true, bete and correct. I also understand that if this is a joint return, any refund will be made payable to us jointly and each of us is for all taxes due under this return. I also give the Indiana Department of Revenue permission to confirm information that I have ad on this form or any attachments with the Social Security Administration. This consent includes my authorization for the Social rity Administration to release my social security number, name, and date of birth. I understand that information obtained under section will remain confidential and will be used solely for Department of Revenue official purposes. This consent is in effect such time as I withdraw my authorization. **No Department to discuss my return with my tax preparer. Yes Department Telephone Number.**							
a Signatu		Date						
Spouse's Sig	Your Signature Spouse's Signature Date Spouse's Daytime Telephone Number Spouse's Daytime Telephone Number Spouse's Daytime Telephone Number							
Preparer's Name Address City	Preparer's Signature Date							
State Zi	p Coo	le + 4	A	*				

Keep a copy of your completed return and attachments for your records.

Mail to: Indiana Department of Revenue, P.O. Box 6140, Indianapolis, IN 46206-6140.